

Digital Object Identifier

Machine-Learning-based Analysis of Program Binaries: A Comprehensive Study

HONGFA XUE*, (Student Member, IEEE), SHAOWEN SUN*, GURU VENKATARAMANI, (Senior Member, IEEE) and TIAN LAN, (Member, IEEE)

The George Washington University, Washington, DC, 20052 (e-mail: {hongfaxue, sunshaowen, guruv, tlan}@gwu.edu) *Hongfa Xue and Shaowen Sun contributed equally to this work.

Corresponding author: Hongfa Xue (e-mail: hongfaxue@gwu.edu).

ABSTRACT Binary code analysis is crucial in various software engineering tasks, such as malware detection, code refactoring and plagiarism detection. With the rapid growth of software complexity and the increasing number of heterogeneous computing platforms, binary analysis is particularly critical and more important than ever. Traditionally adopted techniques for binary code analysis are facing multiple challenges, such as the need for cross-platform analysis, high scalability and speed, and improved fidelity, to name a few. To meet these challenges, machine learning-based binary code analysis frameworks attract substantial attention due to their automated feature extraction and drastically reduced efforts needed on large-scale programs. In this article, we provide a taxonomy of machine learning-based binary code analysis, describe the recent advances and key findings on the topic, and discuss the key challenges and opportunities. Finally, we present our thoughts for future directions on this topic.

INDEX TERMS Machine learning, Program binary analysis, Taxonomy.

I. INTRODUCTION

INARY code analysis (BCA) allows software engineers to directly analyze binary executables without access to source code. It is widely used in various domains where there is limited availability of source code, e.g., due to proprietary issues or simply impossible to trace any source code. Today, BCA has become more important than ever due to legacy programs that have been installed in a variety of environments, including the Internet of Things (IoT). It is currently estimated that there are more than 20 billion IoT devices worldwide by 2020 [67]. BCA can be useful for IoT and other mission-critical environments (e.g., defense, hospitals) and provide key tools for improving software security in such places [56], [115], [129].

Note that it is difficult to directly analyze binary executables when compared to program source code. First, it is challenging, if not impossible at all, to recover the original source code or semantic information from the representation of binary code. Second, commercial software and operating systems are usually slightly obfuscated to deter reverse engineering and unlicensed use. On the other hand, system and kernel libraries are often optimized to reduce disk space requirements. For instance, it may be difficult to locate

function entry points (FEPs) since the full symbol or debug information is usually not available in optimized binaries.

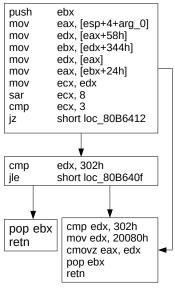
Recently, machine learning techniques have been employed to automatically extract features through large amounts of data and have achieved significant success in the field of source code analysis [5], [117], [142], [144]. Inspired by those prior works on the source code, machine learning-based BCA has also been widely studied as well. Tesauro et al. [123] first introduced a neural network based method for recognizing virus in application binaries. Since then, machine learning-based BCA has become a significant research topic in vulnerability detection, function recognition, and other areas.

In this article, we discuss several aspects of binary code analysis and outline the machine learning algorithms used in such analyses. We provide a taxonomy of machine-learning-based binary code analysis techniques and discuss the key challenges and opportunities. Finally, we present our thoughts for future directions on this topic.

II. BACKGROUND

BCA is a key requirement for many software engineering tasks that include:







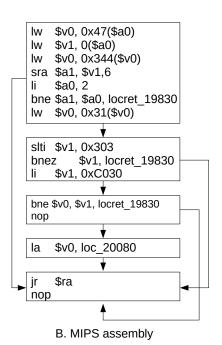


FIGURE 1. The control flow graph comparison for the vulnerable function CVE-2013-6449 under different architectures. [46]

- vulnerability discovery (including integer, heap or stack buffer overflow, denial-of-service attack, Input manipulation, authentication bypass vulnerabilities)
- refactoring (a restructuring process of changing a program binary to creates new versions that implement or propose change to the program binary while preserving the program's external behavior (functionality and semantics))
- plagiarism detection (detecting a plagiarized program, which is a program that has been generated from another program with trivial text edit operations).

Especially with the rapid growth of IoT devices and the complexity of software applications, program binaries are often shared among multiple platforms. Imagine a single bug is injected at source code level, it may spread across thousands or more devices that have diverse hardware architectures and software platforms. Thus, binary analysis is particularly critical and more crucial than ever.

BCA is used to provide information about a program's content (instructions, basic blocks, functions, and modules), structure (control and data flow), and data structures (global and stack variables), and is, therefore, a foundation of many security applications. Code Clone Detection in binaries seeks to find code sequence used more than once, copy/paste or reused code, or same source code but compiled under different Instruction Set Architectures [19], [66], [110], [150].

Malware detection detects malicious programs which have vulnerabilities inside and will cause damage to systems or programs crashes [10], [12], [18], [32], [36], [41], [58], [82], [126], [127], [146]. Code obfuscation translates the original program into another one preserving its function but making it hard for analysis [74], [86], [114], [119], [135]. Binary reverse engineering translates the binary program into highlevel readable language, such as converting binaries back to source code [29], [79], [85], [118]. Binary customization directly changing the binary program through binary rewriting, removing unused or vulnerable codes/functions in program binaries [25], [26]. Recent studies have shown that software can manipulate hardware features as well to do malicious activities like information leakage [2], [145], [147] and memory corruption [23], [24], [119]. Such studies call for a more thorough understanding of software binaries [95], [128] and assessing their potential to be exploited in security attacks.

A. KEY CHALLENGES

Legacy program binaries exist in many production systems, e.g., airspace, military, and banking. To detect bugs or analyze software system safety, executable binary codes are the only source of information about program content and behavior. The compile, link, and optimize steps can cause a program's detailed execution behavior to differ substantially from its source code. Although it is easy to compile source

codes into binary executables, it is hard to reverse the binary codes back to source codes for further analysis. Often, it is relatively better to have binary executables be analyzed into intermediate representations (e.g., binary assembly code), which consist of limited code syntax and semantic features comparing to the source code.

We note that the source code can be compiled in different platforms (e.g. x86, MIPS). This leads to the syntactic binary representations to be very different for the same program compiled on two platforms, bearing very different structures. Such cross-platform binary code analysis problems have been tackled, only recently [43], [47]. These efforts use frameworks to extract various robust platform-independent features directly from binary code. We will discuss more details in Section VI.

Example. A vulnerable function in the source code may propagate into hundreds or more IoT devices that have diverse hardware architectures and software platforms after being compiled using the same source code. For instance, a real-world denial-of-service attack vulnerability CVE-2013-6449 has completely different control flows when compiled under x86 and MIPS architecture as shown in Figure 1, even though they both are compiled from the same source code from OpenSSL library (version 1.0.1a).

To deal with these challenges, the traditional approaches for BCA are mainly through pure statistical methods or pure formal analysis (e.g., binary symbolic execution). Statistical methods depend on logging of program states for analysis. In reality, the program execution often yields partial/incomplete logs, it becomes extremely hard for statistical methods alone to accurately achieve the goal through binary code analysis. For example, in vulnerability discovery, it could easily miss vulnerable paths (false negatives) due to inadequate statistical profile data and low code analysis coverage. On the other hand, pure formal analysis can guarantee no false positives with a better analysis accuracy and significantly improve code coverage. However, it is always a time-consuming approach and cannot be deployed in large scale programs due to exponential state increase (path explosion) problem.

B. GENERAL FRAMEWORK

To overcome the difficulty of processing binary codes and perform the code analysis in an automated fashion, Machine Learning techniques have been adopted. Several machine learning-based code analysis frameworks have been deployed at the source code level that adapt natural language processing (NLP) techniques at source code for different purposes. For example, White et al. [133] introduce a learning-based framework for code similarity detection in the source code, where Recursive Neural Network (RNN) is deployed to profile code sequences.

A machine learning-based BCA framework has generally two stages: the training stage and the analysis stage. The general framework of machine learning based binary code analysis is shown in Figure 2. In the training stage, the target binary code will be analyzed first and unique features will be extracted from the analysis results. Then, the Machine learning algorithm will be trained with input features and desired binary code knowledge. In the analysis stage, given a target binary code, features will be extracted after program analysis (e.g. lexical analysis and syntax analysis). According to the training result, machine learning models can be used to identify such features to achieve certain analyzed goals such as discovering vulnerable paths, finding performance bugs and imbalance and so on.

C. THE TAXONOMY

According to the general framework shown in Section II-B, existing machine learning-based BCA systems can be broadly divided into four major components. In Figure 3, we present the taxonomy of machine learning-based BCA framework in detail. The remaining sections of this paper discuss the various existing methods from the perspective of feature extraction, feature embedding, analysis techniques used in BCA and corresponding applications in the real-world.

1) Feature Extraction

Different from applying machine learning in NLP tasks, optimized program binary codes contain a huge vocabulary block of codes (e.g. basic blocks) that have complex relationships and less redundancy in terms of syntax and semantic information compared to human languages or even the original program source codes. The first requirement of machine learning-based BCA is to extract features that represent binary code. Here, we further divide the features extracted from program binaries into different categories.

- 1. Graph-based feature. Program Binaries can be represented as a program flow graph, such as control flow graph (CFG). We can use such graph to extract graph-based features [43], [47], [65], [136].
- Code-based feature. Here, we extract the features directly from raw binary code. We summarize codebased feature into two different levels: token-level and instruction-level.
- 2.1. Token-level features. Tokens (e.g., words, characters, or symbols) from binary code to extract tokens-based feature using decompiler or binary disassembly tools, such as IDA Pro [102], OllyDbg [148] and capstone [90].
- 2.2. Instruction-level features. Every machine-level instruction in binary executables is a combination of tokens, such as memory references, registers, and immediate values. Such instructions sequence can also be used as program features for analyzing program bugs, information flow and so on [95], [126].

2) Feature Embedding

The extracted raw features from binaries cannot be fed into machine learning modules directly since machine learning



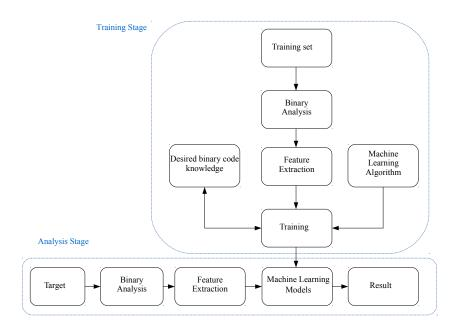


FIGURE 2. General framework of machine learning based binary code analysis.

needs numerical data as inputs (e.g. vectors). Thus, a general phase is to transfer features to feature vectors or some formal rules, this phase is commonly named as feature embedding.

- Graph Embedding. Graph embedding networks have been proposed for classification domains such as molecule classification [35], which we can covert graphbased features into graphs.
- 2. Code Embedding. Based on existing sequence-to-sequence models (e.g., Recursive Neural Network), These and related models are well-suited to tasks that have tokens or instructions as inputs and embed them into vector space [72], [103], [120].

3) Analysis Techniques

After feature extraction and feature embedding, we need to choose a suitable machine learning algorithm for further program analysis. Existing analysis techniques can be classified into three categories: supervised learning, unsupervised learning, and deep learning. We will discuss each of them in detail in Section V.

4) Applications

BCA for malware detection is a widely developed area of research. Rieck et al. [103] introduced Malware behavior analysis based on machine learning. Liangboonprakong et al. [83] create a method to classify Malware families using Machine learning. Rosenblum et al. [105] recover tool chain provenance to record the compilation-related information. discovRE [43] and Genius [47] develop tools that can identify bugs automatically via clustering the already known vulnerabilities.

The remainder of this article is organized as follows. In Section III and Section IV, we discuss the overall principles and strategies of feature extraction and feature embeddings. Sections V address the commonly used machine learning models that are deployed in binary code analysis and they will be further compared, while Section VI discusses the application of machine learning based code analysis for real-world problems. Section VII discusses how recent advances in other areas could be applied to enhance binary code analysis. Concluding remarks are presented in Section VIII.

III. FEATURE EXTRACTION

In this section, we list the various types of features that can be extracted from binaries. In general, the goal of feature extraction is to automatically link binary code patterns mined at the lexical level with patterns mined at the syntactic level.

A. GRAPH-BASED FEATURES

The Program flow graph (e.g., control flow graph, data dependency graph) is the common feature used in various approaches of BCA. Especially for the cross-platform bug search problem, the program flow graph and the basic block margins typically remain equivalent (or at least similar) in cross-compiled code. Thus, such graph-based features are adaptive by design and with high efficiency for large-scale BCA applications.

1) Abstract Syntax Tree

Abstract Syntax Tree (AST) is typically used by compilers to represent the structure of program code, and to analyze the dependencies between variables and statements. Many



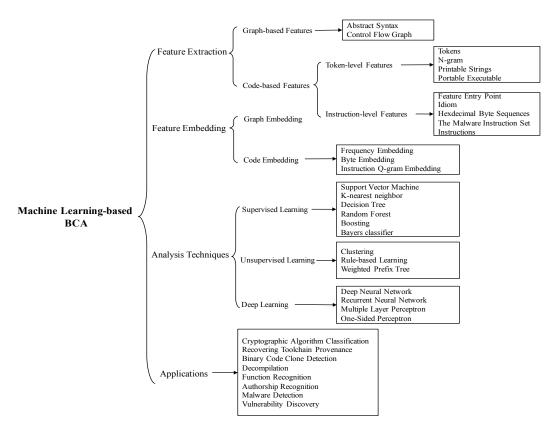


FIGURE 3. The taxonomy of machine learning-based BCA framework.

works adopt AST in source code level syntax extraction analysis [20], [34], [72], [76], [93].

AST can also be used in machine learning-based BCA. For instances, a function recognition tool, FID [130], first translates each instruction within a basic block into assignment formulas which can represent the data flow exchanging and the semantics of each basic block. Then, each data movement between registers and/or memory (assignment) will be translated into a syntax tree, which can be further converted into a numerical vector by calculating the maximum levels of nested parentheses and the maximum depth of an AST as two syntactic features.

Example. As shown in Figure 4, (A) shows a function entry point basic block and its corresponding data *movement* operations (register/memory copy, assignments and computations), while (B) shows memory access dependency behavior between caller's and callee's basic blocks.

2) Control Flow Graph

The concept of Control Flow Graph (CFG) is first introduced by Frances et al. [4]. CFG represents a graph of all possible execution paths that might be traversed through a program during its execution. To construct a basic static binary CFG, function entry and exit point should be found first. In a function, a sequence of consecutively executing instructions (defined as nodes) and control flow transfers between such

```
%ebp
push
          %ebx
                                                   ebx = reg2
push
push
          %edi
%esi
                                                   ecx = reg3
edx = mem2
                                                   esi = mem3
edi = reg6
ebp = reg7
esp = reg8 - 92
          $0x4c, %eax
sub
          0x68(%esp), %eax
0x64(%esp), %edx
0x60(%esp), %esi
mov
mov
mov
          %edx. %edx
                                                   eax = mem1
                                                   ebx = reg2
                                                   ecx = rea3
          $0x805248e, 0x4(%esp)
mov
                                                   edx = reg4
esi = reg5
edi = reg6
mov
          -0x10(%ebp), %eax
mov
          %eax.(%esp)
          c strcasecmp
                                                   ebp = reg7
                                                   esp = reg8
<c str
                                                   eax
ebx
push
          %ebp
                                                              = mem1
          %esp, %ebp
mov
                                                   ecx
                                                             = rea3
                                                             = reg4
= mem2
                                                   edx
push
          %ebx
                                                   esi
          %0x20, %esp
sub
                                                   edi
                                                              = rea6
mov
          0x8(%ebp), %esi
0xc(%ebp), %ebx
                                                              = reg8
                                                   esp
cmp%e
                                                   [reg8+4] = mem3
          0x804cf85
                                                   [reg8+8] = mem4
```

FIGURE 4. Instruction and its corresponding assignment formulas. [130]

sequences via jumps, function calls and returns (defined as edges). A binary CFG is constructed to capture the relationship between nodes and edges in the underlying binary program. It is a useful method to reflect internal relations between basic blocks. For this purpose, plenty of works have discussed CFG extraction from binary codes as program features, such as Theiling et al. [124], Kinder et al. [75], Kruege et al. [77], Yadegar [141].



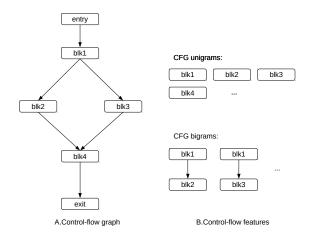


FIGURE 5. Control Flow Features. [20]

TABLE 1. List of Attributes used in ACFG.

Type	Attribute name
	String Constants
	Numeric Constants
Block-level attributes	# of Arithmetic Instructions
	# of Calls
	# of Transfer Instructions
	# of Instructions
Inter-block attributes	# of offsprings
inter-block attributes	Betweenness

In machine learning-based BCA, many works have adopted CFG features as inputs to machine learning models [3], [21], [53]. For instance, discovRE [43] uses CFG to reflect structural similarity between two static functions in program binaries which will be further discussed in Section IV; Caliskan et al. [20] disassemble the executable binary and recover the CFG as features to extract the abstract syntax trees of decompiled source code for code authorship recognition. We give a simple example of how to extract CFG features utilizing simple NLP model (N-gram model).

Example. Assuming a static binary function CFG shown in Figure 5. The corresponding control-flow features are generated using the N-gram model. For instance, CFG bigrams (while N = 2) extract 2 adjacent basic blocks as control-flow features.

To reflect the binary code behaviors at the instruction-level, graphlets [99] (small, non-isomorphic subgraphs of the CFG) is introduced to analyze instruction patterns. It was first introduced for BCA domain by Rosenblum et al. [105], [107]. Rosenblum et al. [107] use graphlet features to represent details of the program structure. In this work, graphlets are three-node subgraphs of CFG. Such graphlet features can be used to capture the layout of particular classes of instructions. Simultaneously, it can also be used to represent the program structure (the local control flow). We illustrate graphlet features using an example as follows.

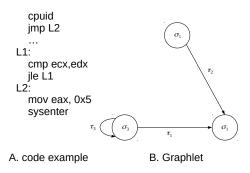


FIGURE 6. Example code and its corresponding grapglet. [107]

Example. As shown in Figure 6, A is a binary code snippet with three basic blocks and B is the corresponding graphlet. $\sigma_{i=\{1,2,3\}}$ are the three different types of nodes in graphlet respectively. For example, σ_1 represents a block which contains privileged system instructions. Since there are two basic blocks with privileged instructions (cpuid and systenter in the code snippet), there are two σ_1 nodes in this case. $\tau_{i=\{1,2,3\}}$ indicates the control flow edge type between basic blocks. For instance, τ_1 is its fall through edge and τ_3 is corresponding to the ile conditional branch.

Besides of traditional CFG, there is a similar graph named as Attributed Control Flow Graph (ACFG) to represent a static binary function (mostly used for the tasks of vulnerability discovery and cross-platform code similarity detection). In an ACFG, each vertex is a basic block labeled with a set of attributes. Table 1 lists the commonly used attributes in ACFG. As we can see, the number of string, function calls, control transfer instructions, and arithmetic instructions are extracted as features for further analysis. Those ACFG generated from binaries will be further embedded into a hash table and similarities are compared. Genius [47] proposes ACFG as raw features to compare the code similarity between static binary functions. Xu et al. [136] also adopt this ACFG construction technique to extract raw features but with a different feature embedding method. We discuss more details about how to convert ACFG to embeddings in Section IV-A.



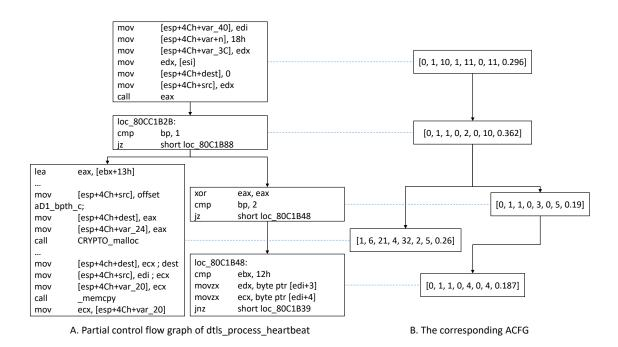


FIGURE 7. Partial CFG of function dtls_process_heartbeat and its corresponding ACFG. [136]

Example. Figure 7 illustrates an ACFG for a function in OpenSSL containing the Heartbleed vulnerability. To generate the ACFG for a binary function, we first need to extract its control flow graph (as showing on the left hand of the figure), along with occurrence of each attribute for each basic block in the graph, and store them as the features associated with the basic block (the generated ACFG is showing on the right hand of the figure). Each ACFG node can be converted into an N-dimension vector through counting the occurrence of N attributes (In this example, N = 8). According to the types of instructions, the first block can be represented as [0, 1, 10, 1, 11, 0, 11, 0.296] (e.g., There is only one function call instruction, thus, the fourth dimension of the vector equals to one. Also, the last dimension represents the Betweenness, which is a centrality measure of a vertex within a graph.)

In summary, CFG-based features mainly are used to show structural characteristics of binary codes with high-level analysis granularity (e.g. control flow dependency or data dependency).

B. CODE-BASED FEATURES

1) Tokens

Different from program flow graph, which needs to be recovered and constructed from binaries through control or dependency analysis, a sequence of tokens (e.g., words, characters, or symbols) can be easily extracted and contain enough information to represent a code's syntax and structure. It is also easy to transform token sequences to other types of features and it is efficient for large-scale programs analysis and scalable to large software systems [20], [81], [98].

Based on the appropriate level of granularity, the binary code sequence can be divided into several pieces with the same length token sequences. Katz et al. [72] propose token-based binary to source code translation framework by tokenizing binary code byte by byte to identify identifier, a keyword or a constant corresponding to the source program in the high level language such as C. Saebjornsen et al. [110], Xue et al. [139], [140] and Byteweight [9] adopt token-based methods for analysis as well. In the following sub-sections, we present various token-based features that have been used in BCA domain.

a: N-gram

N-gram is a contiguous sequence of N items extracted from the given samples. For program binary analysis, N-gram based features are defined as a sequential pattern where an individual sample can be identified as binary instructions, file names, function arguments and so on.

Liangboonprakong et al. [83] proposes an N-gram based feature extracted from the binary form of Malware.

Example. Table 2 uses n=1,2,3,4 to generate n-gram slices and t is a set of n-gram terms.

Shijo et al. [120] propose an integrated static and dynamic analysis framework for vulnerable binary code detection. It first discovers call sequences in the application programming interface (API) via the cuckoo malware analyzer [96], which is a sandbox used to outline the malware behavior. It then uses N-gram based method to analyze API call sequences called API-call-grams. Finally, it generates feature vectors by counting the frequency of printable strings and using N-grams with the top N of the highest frequency of printable

TABLE 2. N-gram-malware matrix. [83]

malware file	Teri	ms(N-	Gram	1)	
mw1	t1	t2	t3	t9	
mw2	t3	t4	t6	t8	
mw3	t3	t4	t6	t7	
mw4	t3	t4	t6	t8	
mw5	t1	t2	t4	t6	
mw6	t1	t2	t4	t9	
mw7	t2	t5	t6	t7	
mw8	t2	t5	t6	t7	
mw9	t3	t4	t5	t8	
mwn	ti				 tk

strings. Rosenblum et al. [107] introduce the byte N-gram method to extract short strings from instruction, such as a specific type of instruction and memory access pattern behavior.

b: Portable Executable

The Portable Executable (PE) is a file format for binary files that encapsulates important information for program loader to manage executable binary code, such as the dynamic libraries, API exported and so on. This executable-specific information in PE format's headers can be extracted as features to represent a binary file.

Schultz et al. [116] extracted file size, the name of dynamic link libraries (DLLs) which are shared libraries in Windows OS, the names of functions within a DLL and relocation table from PE file's header using libBFD, a library of GUN's Bin-Utils. Saxe et al. [112] extracted the import address table into a 256-integrate-array and convert text information in numerical PE fields into 256-length-array from malware. Based on these malware features and group information, malware can be classified into different families.

We note that the Portable executable feature is a unique feature for certain executable files, especially for files in Windows platforms.

c: Printable Strings

Printable strings are un-encoded strings preserved after compiling the source code into binaries. Many works [68], [69] have proven that the printable strings are one of the most useful features that can be obtained from binary executables. It can be relatively easily extracted from binary files, such as "Openfile", "GetError" or "CopyMemory". The printable strings extracted from binary files are sorted according to the frequency of occurrence within a file. We further eliminate the printable strings whose frequency below a particular threshold. Here we give an example.

Example. Consider we have three binary files (one benign and two malware) correspondingly. After feature extraction and processing, we assume the printable strings are included in each binary file as follows:

File1 (benign): {GetProcessWindowStation, FindFirstFile, GetLongPathName, HeapReAlloc}

File2 (malware): {FindFirstFile, GetLongPathName, GetProcessHeap, GetLastError}

File3 (malware): {GetLastError, FindFirstFile, GetProcAddress}

Then we count the frequency of these printable strings. Based on the analysis results from Islam et al. [69]. they found 10% feature reduction rate gives the optimum result, we say it threshold value (integer value). In this example, we have total of 11 printable strings, thus the threshold can be set up as 2 if we calculate the upper limit of $\lceil 11 \times 10\% \rceil$ (note that this threshold value can be an arbitrary value depending on users as long as it is larger than 20% feature reduction rate), then the features selected will be {FindFirstFile, GetLongPathName and,}

GetLastError}:

Printable strings	Frequency
FindFirstFile	3
GetLongPathName	3
GetLastError	2
GetProcessWindowStation	1
HeapReAlloc	1

2) Instruction-level Features

To further lift tokens-based features to a higher level representation, we can also use instruction-based features that are a combination of tokens, such as memory references, registers and immediate values. We then list several instruction-based features in this section.

a: Function Entry Points

The function or procedure, identified in the static binary code, is a collection of basic blocks with one entry point (i.e., the next instruction after a call instruction) and possibly multiple exit points (i.e., a return or interrupt instruction). The entry point of a function is named as the Function Entry Point (FEP). Several tools are able to manually identify the FEP, such as Dyninst [63] and IDA Pro [102].

b: Idiom

To represent the order of a sequence of binary instructions, the idiom feature is introduced into the features extraction process. An idiom is a short instruction sequence template including undecided instructions inside, which is similar to

N-grams based feature with optional single-instruction wild-cards. Any short instruction sequences satisfying the idiom template are considered as idiom features. For instance, Rosenblum et al. [108] use idiom features to extract compiler provenance without the assistance of machine learning techniques. There are two types of idioms which are prefix idiom and entry idiom. On the one hand, an entry idiom reflects FEP's instructions and its offset immediately.

Example. For instance, an idiom

$$u_1 = (push ebp \mid * \mid mov esp, ebp)$$
 (1)

where * can be any type of instructions. An instruction sequence matches this idiom will be extracted to capture patterns indicative of compiler provenance, such as a sequence of instruction ($push\ ebp\ |\ push\ eax\ |\ mov\ esp, ebp\)$ is a match and will be identified as idiom features.

On the other hand, a prefix idiom places the offset at the beginning. For example, an instruction sequence which will immediately precede (ret|int3) will be:

$$u_2 = (PRE : ret|int3) \tag{2}$$

c: The Malware Instruction Set

The Malware Instruction Set (MIST) [125] is a special representation of vulnerable program behavior. The MIST instruction can be translated from arbitrary binary instructions. In contrast to traditional textual or XML-based instruction formats, the MIST of a malware binary code is described as a sequence of instructions, where encode individual system calls obtained from the execution trace of a malware program. Figure 8 shows the structure of a MIST instruction. In the MIST instruction, CATEGORY OPERATION reflects the system call, while ARGBLOCK represents arguments of system calls. The system call arguments are arranged in blocks in different levels and these levels are the MIST levels. The MIST level divides a MIST into several parts which higher levels contain attributes with a higher variability and lower levels are more constant. Rieck et al. [103] uses MIST to search numeric identifiers representing system calls and arguments using the program monitoring tool CWSandbox [134]. Similarly, MIST is also used in Firdausi et al. [49] as features for analysis.



FIGURE 8. Schematic depiction of a MIST instruction. [125]

TABLE 3. MIST categories and encoding as well as the number of contained unique operations within each category. [125]

Category		# syscalls	Cate	gory	# syscalls
01	Windows COM	4	0B	Windows Services	11
02	DLL Handling	3	0C	System	2
03	Filesystem	14	0D	Systeminfo	7
04	ICMP	1	0E	Thread	3
05	Inifile	5	0F	User	8
06	Internet Helper	5	10	Virtual Memory	5
07	Mutex	2	11	Window	5
08	Network	6	12	Winsock	13
09	Registry	9	13	Protected Storage	9
0A	Process	7	14	Windows Hooks	1

Example. Given a CWsandbox original XML move file operation of system call as:

According to table 3, the corresponding MIST will have the category filesystem (03) and the system call move file (05). The other part of MIST instruction will be arranged as path names and file extensions in level 2 and the base names of the files in level 3:

$$\underbrace{\begin{array}{c} 03\ 05 \\ move_file \end{array} | \underbrace{\begin{array}{c} 01\ 0000000\ 01 \\ createflages \end{array}}_{"exe"} \underbrace{\begin{array}{c} 000066fc \\ "c:\" \end{array}}_{"c:\"} \underbrace{\begin{array}{c} 000066fc \\ "dll" \end{array}}_{"dll"} \underbrace{\begin{array}{c} 00006d5f \\ "foo" \end{array}}_{"foo"} \underbrace{\begin{array}{c} 00006d5f \\ "kernel" \end{array}}_{"kernel"} \underbrace{\begin{array}{c} 000066fc \\ "c:\" \end{array}}_{"c:\" } \underbrace{\begin{array}{c} 000066fc \\ "dll" \end{array}}_{"dll"} \underbrace{\begin{array}{c} 00006b2c \\ "dll" \end{array}}_{"dll"} \underbrace{\begin{array}{c} 00006b2c \\ "dll" \end{array}}_{"dll} \underbrace{\begin{array}{c} 000066fc \\ "dll" \end{array}}_{"dll} \underbrace{\begin{array}{c} 00006b2c \\ "dll" \end{array}}_{"dll} \underbrace{\begin{array}{c} 00006$$

d: Hexadecimal Byte sequence

To deal with the binary files that are not in PE format, Schultz et al. [116] propose Hexadecimal features that convert original binary files into hexadecimal files via a raw byte translation tool Hexdump [92]. The result will be hexadecimal byte sequences that can represent machine code instructions.

Example. Given a sequence of machine code instructions, Hexdump can translate them into hexadecimal files. As shown in the following example, each line of hexadecimal numbers corresponds to a short sequence of machine code instructions.

1f0e 0eba b400 cd09 b821 4c01 21cd 6854 7369 7020 6f72 7267 6d61 7220 7165 6975 6572 2073 694d 7263 736f 666f 2074 6957 646e 776f 2e73 0a0d 0024 0000 0000 0000 454e 3c05 026c 0009 0000 0000 0302 0004 0400 2800 3924 0001 0000 0004 0004 0006 000c 0040 0060 021e 0238 0244 02f5 0000 0001 0004 0004 0000 0802 0032 1304 0000 030a

e: Others

We have listed several well-used features in previous sections, there are still some works that are using other types

TABLE 4. Lexical Features extracted from assignment formulas in FID. [130]

Feature	Definition
numOperator/length	the number of occurrences of operators di-
	vided by the formula length of characters
numToken/length	the number of tokens divided by the formula
	length of characters
numConstant/length	the number of constants divided by the for-
	mula length of characters
decOperator/length	the number of subtraction operators divided
	by the formula length of characters
decNum/length	the number of "small operands" in subtrac-
	tion operations divided by the formula length
	of characters

of special features that cannot be classified into the same category.

Hosfelt et al. [65] use PIN tool, a dynamic binary instrumentation framework [89], to trace each instruction in binaries and counts the number of execution for each instruction. Then, the PIN tool will classify each instruction into different categories, such as *Nop*, *Syscall* and Binary. Hosfelt et al. [65] also use PIN to detect and count the number of loops in programs.

As introduced in section III-A1, FID [130] translates binary instructions within a basic block into assignment formulas. On the one hand, operations, constants, and token related features will be extracted from these assignment formulas as lexical features shown in table 4. On the other hand, stack registers (formulas of register esp and ebp) are extracted as stack features.

IV. FEATURE EMBEDDING

As extracted raw features from program binaries cannot be fed into machine learning modules directly since machine learning needs numerical data as inputs (e.g. vectors), we would like to learn an indexable feature representation from the feature extraction that we need to encode (i.e., embed) a feature representation into an embedding (e.g., numeric vectors). In this section, we present the common feature embedding approaches corresponding to different feature representations.

A. GRAPH EMBEDDING

A control flow graph describes the flow of basic blocks in the instruction level. However, such basic blocks or instructions cannot be directly used as input for a machine learning model. Thus, some numeric and non-numeric features have to be normalized into vectors of some length. discovRE [43] introduces a concept called Basic Block Distance d_{BB} to detect the similarity of functions in binaries. Assuming we have a vulnerable function code sample, we can use Basic Block Distance to identify similar functions in other binaries across platforms, compilers, and optimizations.

It first represents a static function f's CFG, identified from program binary, with each node labeled with features F, that can be its topological order, string references, numeric

constants, and robust features (e.g., No.of function calls, No.of store/load instructions and so on)in the function. Based on these representing features, the basic block distance d_{BB} is defined as:

$$d_{BB}(c_{if}, c_{ig}) = \frac{\sum \alpha_i |c_{if} - c_{ig}|}{\sum \alpha_i max(c_{if}, c_{ig})}$$
(3)

with α_i is the weight metric with a range as [0...100] to achive $max(d_{BB}(f_i,g_j)-d_{BB}(f_i,f_j))$, and c_{if} and c_{ig} represent numeric feature $i \in F$ of function f and g where $f \neq g$. In another way, we want to maximize the difference between the same and different functions.

Besides, Genius [47] calculates the similarity of two static binary functions using ACFGs. It first defines a ACFG as:

$$G = \langle V, E, \phi \rangle \tag{4}$$

where V is a set of basic blocks, E is a set of edges and $\phi: V \to \sum$ is a labeling function that maps a basic block in V to a set of attributes in \sum . Similar definitions such as $g = \langle \nu, \varepsilon \rangle$ are proposed in Xu et al. [136]. Based on G_1, G_2 , the bipartite graph which combines two graphs can be represented as $G_{bp} = (\hat{V}, \hat{E})$, where

$$\hat{V} = V(G_1 \cup G_2) \tag{5}$$

and

$$\hat{E} = \{\hat{e_k} = (v_i, v_j | v_j \in V(G_1) \land v_j \in V(G_{2i})\}.$$
 (6)

where $\hat{e_k} = (v_i, v_j)$ is an edge from v_i to v_j . So, based on the distance (equation 7), the similarity of two ACFGs (g_1, g_2) , denoted as $k(g_1, g_2)$, can be described as:

$$k(g_1, g_2) = 1 - \frac{d_{BB}(g_1, g_2)}{\max(d_{BB}(g_1, \Phi), d_{BB}(\Phi, g_2))}$$
(7)

where Φ is an empty ACFG whose nodes has an empty feature vector, and the size is set to that of the corresponding compared graph $(g_1 \text{ and } g_2)$.

B. CODE EMBEDDING

1) Frequency Embedding

Katz et al. [72] introduce a decompilation framework to reverse binaries to the source code. It uses frequency embedding as the translation from short snippets of higher-level code (C source code) to corresponding bytes of binary code in a compiled version of the program. A popularity ranking (the top N most frequent tokens) is generated to represent a token as the input for the Recurrent Neural Network.

Additionally, Liangboonprakong et at. [83] also propose sequential pattern extraction [1] and pattern statistic to statistics the frequency of pattern extracted from raw features. Given the result of n-gram extraction $T=\{t_1,t_2,...,t_m\}$, a sequential pattern can be represented as an ordered list of terms as $S=\langle t_1,...,t_r\rangle: (t_i\in T)$. So, n-gram patterns will be a vector d_i and the embedding result will be Y.

$$\vec{d_i} = \langle (s_{i_1}, f_{j_1}), (s_{i_2}, f_{j_2}), ..., (s_{i_m}, f_{j_m}) \rangle$$
 (8)

$$Y = \{\vec{d_1}, \vec{d_2}, ..., \vec{d_n}\}$$
 (9)

where s_i is a pattern (tokens), f_j is the frequency in d_i . For each vector, frequency-inverse document frequency (TF-IDF) weighting filtrates out the common n-gram sequential. Finally, it minimizes valued feature sets with sequential floating forward selection (SFFS) procedure [100]. Similarly, [120] lists API-call-grams and corresponding classes sorted by frequency and a vector for each feature is created.

2) Byte Embedding

Some machine learning-based BCA frameworks directly use raw bytes extracted from binary programs as features. However, raw bytes are not acceptable for some machine learning models. In Shin et al. [121], the recurrent neural network takes bytes as inputs. A byte cannot directly be input to RNN so that each byte has to be translated into a form that the RNN accepts. Shin et al. [121] introduce a method called the one-hot encoding. In this method, each byte will be encoded as a R^{256} vector and there is only a '1' as the identification of a byte and the other are 0s in each vector.

Example. NUL (0) and NOP in x86 (144) can be represented as equations 10 and 11.

$$\begin{bmatrix} 1 & \underbrace{0 \dots 0}_{255 \ elements} \end{bmatrix} \tag{10}$$

$$\begin{bmatrix} \underbrace{0 \dots 0}_{144 \ elements} & 1 & \underbrace{0 \dots 0}_{111 \ elements} \end{bmatrix}$$
 (11)

3) Q-grams Embedding

Inspired by NLP techniques and host-based intrusion detection [37], [50], [80], [111], Rieck et al. [103] have developed a unique feature embedding approach of instruction Q-grams which is similar to N-grams. A window will slide over a MIST instructions sequence \boldsymbol{x} and a sequence with the length of Q called instruction Q-gram will be extracted. The set of Q-grams \boldsymbol{S} can be represented as:

$$S = \{(a_1, ..., a_q | a_i \in A \text{ with } 1 \le i \le Q)\}$$
 (12)

where A is the set of all possible instructions. Within the set S, the extraction result is translated into |S|-dimensional vector. Then, the embedding function can be represented as:

$$\phi = (\phi(x))_{s \in S} \tag{13}$$

where

$$\phi_s(x) = \begin{cases} 1 & if \ report \ x \ contains \ q - grams \ s, \\ 0 & otherwise \end{cases}$$
(14)

Example. If there is a report x of malware behavior corresponding to a simple sequence of instructions $x=\{1|A\ 2|A\ 1|A\ 2|A\}$, where N|A is a MIST instruction A with MIST level N. It can be formed by two simplified instructions: $A=\{1|A,\ 2|A\}$. Consider the sliding window threshold is set up as Q=2, there are only two possible instruction sequences as $'1|A\ 2|A'$ or $'2|A\ 1|A'$. Then the embedding function is:

$$\phi('1|A\ 2|A\ 1|A\ 2|A') \to \begin{pmatrix} 0 \\ 1 \\ 1 \\ 0 \end{pmatrix} '1|A\ 1|A' \\ '1|A\ 2|A' \\ '2|A\ 1|A' \\ '2|A\ 2|A'$$
 (15)

To reduce the bias, the embedding result will be further normalized as:

$$\hat{\phi}(x) = \frac{\phi(x)}{||\phi(x)||} \tag{16}$$

After normalization, the similarity between two embeddings (x and z) can be calculated as the distance d(x, z):

$$d(x,z) = ||\hat{\phi}(x) - \hat{\phi}(z)|| \tag{17}$$

V. ANALYSIS TECHNIQUES

The early stage of BCA based on machine learning usually employs basic machine learning analysis techniques, such as logistics classification, linear regression and so on. With the rapid development of machine learning analysis (e.g., deep neural networks) techniques, more advanced machine learning algorithms have been used lately.

In section III and section IV, we discuss how to extract a feature and embed them into an appropriate format (e.g., numerical feature vectors) for machine learning. Here, we divide the machine learning analysis techniques used in BCA into three main types: supervised learning, unsupervised learning, and deep learning. The main difference between supervised learning and unsupervised learning is that the ground truth and prior domain knowledge are given for supervised learning. Unsupervised learning, on the other hand, does not have those conditions before its training process.

A. SUPERVISED LEARNING

In this section, we present several BCA systems that using supervised learning. Table 5 shows the overview of existing works.

a: Support Vector Machine

Support Vector Machine (SVM) is a supervised leaning used as a classification generation. It was first invented as a practical method by Vapnik et al. [16], then it was further developed in Cortes et al. [33]. The key ideal of SVM is trying to fairly separate a linear space into different classes. Given the input of a set of vector x_i , there will be a weight vector λ generated during training. The weight vector decides the boundary of different classes in the form of margin also defined as a kernel function K(x,y) where (x,y) is a point in a feature space mapped from a hyperplane in the

TABLE 5. Summary of supervised learning in machine learning-based BCA.

Supervised Learning	Title	Purpose	
	Liangboonprakong et al. [83];	Classify String Tokens;	
Support Vector Machine	Shijo et al. [120];	Classify Malware and Benign;	
Support Vector Machine	Hosfelt et al. [65];	Classify Cryptographic Algorithms;	
	Rosenblum et al. [105]	Create Model for Toolchain Provenance	
K-Nearest Neighbors discovRE [43]		Detect Code clone	
Payas Classifian	Hosfelt et al. [65];	Classify Cryptographic Algorithms;	
Bayes Classifier	Schultz et al. [116]	Detect Malware	
Decision Tree	Hosfelt et al. [65];	Classify Cryptographic Algorithms;	
Decision free	liangboonprakong et al. [83]	Classify Malware	
Random Forest	Caliskan et al. [20];	Learn De-anonymizing Pattern;	
Kandoni Forest	Shijo et al. [120]	Classify Malware	
Boosting	FID [130]	Recognize Function in Binary Code	

input space. As a significant segment in SVM, there are many kernel functions introduced to this area, such as linear kernel function, polynomial kernel function, radial-basis kernel function [113], and sigmoid kernel function. For linear kernel function, linear SVM calculate faster due to the linear function and less argument. Thus, the linear kernel function is used when the sample set is huge. Comparing with the linear kernel, the polynomial kernel has more parameters (α, d, c) than the linear kernel (c), so it is usually used to handle the classification problem with the orthogonal normalization.

Linear kernel function:

$$K(x,y) = x^T y + c (18)$$

Polynomial kernel function:

$$K(x,y) = (\alpha x^T y + c)^d \tag{19}$$

Radial-basis kernel function:

$$K(x,y) = exp(-\frac{||x-y||^2}{2\lambda_2})$$
 (20)

Sigmoid kernel function:

$$K(x,y) = tanh(\alpha x^{T}y) + c \tag{21}$$

In the field of machine learning based BCA, SVM has been applied in several works. Liangboonprakong et al. [83] adopt polynomial kernels SVM to classify string tokens of hexadecimals extracted from disassembling files and its frequency features with high dimensions in vector space via LIBSVM [22]. Shijo et al. [120] use WEKA [60] machine learning tool to study its PSI features as static features, API call sequences as dynamic features to classify malware and benign. This paper adopts SVM, Random Forest as learning methods and SVM gets a better accuracy. Hosfelt et al. [65] compare the training results of four different kernel functions: Linear, RBF, Polynomial and Sigmoid and finds that the linear kernel has the best performance to classify cryptographic algorithms in binary programs. Besides, Rosenblum et al. [105] adopt linear SVM to scale all features

via LIBLINEAR [45] due to its less cost and higher accuracy on recovering the details generated during transformation process through which the binary was produced.

b: K-Nearest Neighbors

K-Nearest Neighbors (K-NN) is a supervised learning classification approach. Given a sample set, K-NN identifies k samples whose distances will be shortest in the feature vector space. Basing on these k neighbors' information, the K-NN classifier can further identify input targets. discovRE [43] employs K-NN based on k-dimensional trees (k-d tree). This k-d tree is a binary search tree whose node is a k-dimensional vector and one dimension of each node is randomly chosen from the data set. When search for a point in the tree, the system will begin from the root and step down. In each step, the most match point will be chosen if it is better then the old one. This algorithm cannot handle high-dimensional data well.

c: Bayes classifier

The Bayes model is a basic learning method to make decisions via probabilities. It classifies the groups by computing the probability of a certain feature belonging to a certain class. For instance, given features $\{x_1, ..., x_n\}$ of the program X, the probability of Program X belonging to class C_k for each of k possible outcomes will be:

$$P(C_k|X) = \frac{\prod_{i=1}^n P(x_i|C_k) * P(C_k)}{\prod_{j=1}^n P(x_j)}$$
(22)

In this case, classification model will be:

$$\hat{y} = argmax_{k \in \{1, \dots, K\}} (P(C_k) \prod_{i=1}^{n} P(x_i | C_k))$$
 (23)

For example, Hosfelt et al. [65] adopt Gaussian Bayes (P(x|c)) is Gaussian function) as one of the learning algorithms to represent the most likely function returning to the class C.

Besides, Schultz et al. [116] adopt both Bayes and Mutinaive Baye to detect malware. Similar to naive Bayes, the likelihood of Muti-Bayes of the class C given bytes X will be:

$$L_{NB}(C|X) = \prod_{i=1}^{|NB|} \frac{P_{NB_i}(C|X)}{P_{NB_i}(C)}$$
 (24)

And classification model will be:

$$\hat{y} = max_C(P_{NB}(C) * L_{NB}(C|X)) \tag{25}$$

where NB stands for a set Naive Bayes of classifiers, |NB| is the size of set, $NB_{i \in \{1,2,\ldots,|NB|\}}$ is an individual Naive Bayes classifier.

d: Decision Tree

The Decision Tree is a tree-liked supervised learning model formed by decisions and corresponding consequences. Belson et al. [13] is the earliest work that used the decision tree. After, some researchers have improved the decision tree algorithms, such as Freund et al. [51] and Kearns et al. [73]. A decision tree is formed by nodes, arcs, and leaves which represent decisions, consequences, and results. Those three parts can reflect feature attributions, feature values and categories clearly.

In BCA field, Hosfelt et al. [65] use the decision tree as a supervised learning algorithm and compared it with other learning algorithms. The result shows that the decision tree has a weak performance in identifying the binary program of the cryptographic algorithm used to encode data. Besides, liangboonprakong et al. [83] adopt the C4.5 decision tree [101] with tool KNIME [14] as one of learning methods to classify malware. Similar to the result in Hosfelt et al. [65], the accuracy of malware classification of the decision tree is lower than SVM.

e: Random Forest

Random Forest is an Ensemble learning combining decision trees, so it has a better performance compared with a decision tree. It was first introduced in Ho et al. [62] and was further developed in Dietterich et al. [40]. In the area of machine learning based BCA, Caliskan et al. [20] randomly selected (logM)+1 features from M total features and each (logM)+1 features will be inputted to a tree. Shijo et al. [120] also adopts random forest as their classifier for malware detection.

f: Boosting

In order to improve the performance of a certain machine learning algorithm, boosting is proposed. The boosting combine several weak learning algorithms together and create a strong learner. FID [130] proposes the majority voting on the top of multiple learning. It combines linear SVM and two Boosting which are AdaBoost and GradientBoosting.

Example. RIPPER sets five types of rules after learning thousands of malicious binaries and benign binaries. according to four principles:

- 1. Does the malware have a GUI?
- 2. Does the executable perform malicious functions?
- 3. Does the executable compromise system security?
- 4. Does this executable delete a file?

Then to check if a binary is malicious, we need to check the following classification table:

Has a GUI?	Malicious Function?	Compromise Security?	Deletes Files?	Malicious executable?
√	√	√	×	√
×	√	√	√	√
√	×	×	√	×
√	√	√	√	√

The heuristic for stop condition defined as a total description length will be computed with the rule set and examples. The total description length will stop adding rules when there is no positive example or it is more than 64 bits and larger than the smallest description length calculated from previous rules

B. UNSUPERVISED LEARNING

Different from supervised learning, unsupervised learning does not have the ground truth and prior domain knowledge before its training process. In this section, we then give the common unsupervised learnings that have been employed in BCA, and the overview is shown in Table 6.

1) Clustering

Clustering is one of the most common unsupervised learning approaches used in general classification tasks. Given a considerable amount of unmarked feature embeddings, clustering can automatically group them into different homogeneous groups [151]. Several existing works adopt clustering algorithms to gain homogeneous groups and prepare for further classification.

a: K-means Clustering

K-means Clustering is a prototype-based clustering that was first introduced by Lloyd [88]. Then, it was further developed and improved by many other researchers, such as Algorithm AS 136 [61], Alsabti et al. [6], filtering algorithm [71], etc.

Hosfelt et al. [65] uses K-means clustering as an unsupervised learning module to identify instruction features, such as the number of times an individual instruction is executed, the type of instructions (e.g., NOP, SYSCALL) and the number of loops executed, from the implementation binaries of cryptographic algorithm for malware detection purpose. The goal of this work is to utilize K-means clustering to detect cryptoviruses in small (single purpose) programs.

Besides, Rosenblum et al. [107] uses K-means clustering for authorship classification. Given program sets and label sets, we can cluster them with a distance metric between two feature vectors. During this process, Large Margin Nearest Neighbors (LMNN) [132] is proposed to learn the distance metric.



TABLE 6. Summary of unsupervised learning in machine learning-based BCA.

Unsu	pervised Learning	Title	Purpose	
K-means		Hosfelt et al. [65];	Identify Instruction Features;	
	K-ineans	Rosenblum et al. [107]	Classify Authorship	
Clustering Affinity Propagation Hierarchical Clustering Other		Clone-Hunter [139]	Detect Code Clones in Binaries	
		Rieck et al. [103]	Classify Behavior	
		Genius [47]	Generate Cluster of ACFGs	
	Rule-based	Schultz et al. [116]	Identify Malicious Executables	
Ruie-based		Schultz et al. [110]	Features	
Weighted Prefix Tree		Byteweight [9]	Identify Function Entry Points	
Wei	gmed Frenk free	Dyteweight [9]	in Binary Program	

K-means clustering is a simple and efficient clustering algorithm. However, prior knowledge of the cluster numbers must be known before clustering and k-means clustering also cannot handle non-globular clusters well.

b: Affinity Propagation Clustering

Different from K-means clustering, Affinity Propagation clustering (AP clustering) is able to determine the number of clusters among the data points without any a prior knowledge [15]. AP clustering performs the "message passing" procedure to update the relationships between data points and candidate exemplars (a.k.a cluster centers). There are three matrices used in AP clusterings, where S is a similarity matrix, R(i,k) and A(i,k) are for Responsibility matrix and Availability matrix respectively. Assuming we have two distinct data points X_i and X_j , S is represented as the negated value of the squared Euclidean distance.

On the other hand, Responsibility matrix and Availability matrix are being updated in each iteration. In particular, R(i,k) measures how well data point X_k is suited to serve as a candidate cluster exemplar for the point X_i , while A(i,k) reflects how appropriate it is for X_i to choose X_k as its cluster exemplars. The more details of AP clustering can be found in reference [52].

In particular, Clone-Hunter [139] utilizes AP clustering to detect code clones in binaries. Given a binary code, Clone-Hunter first normalizes the assembly code into intermediate representations in order to remove instruction-specific details, such as register names and memory addresses. The feature vectors are then generated from each normalized instruction sequence, embed them into vector space and use AP clustering algorithms to find binary code clones.

c: Hierarchical Clustering

Hierarchical Clustering clusters data sets from different hierarchies, hence, it can handle non-globular clusters. In the machine learning based BCA, Rieck et al. [103] proposes a framework using the Hierarchical Clustering [42] for the behavior classification problem following by Bayer et al. [11]. It firstly uses a linear-time algorithm [55] to extract prototypes whose distance is smaller than a constant from feature

vectors. Based on these prototypes, Clustering will then update the distance with the minimum Manhattan Distance between prototypes and finally decides the group according to the nearest prototype.

d: Other Types of Clusterings

Genius [47] adopts a kernelized special clustering [94] where the input is a kernel matrix to generate a optimal cluster. Given a kernel matrix formed by a set of ACFG similarity score which has been discussed in IV-A, the output will be an optimal cluster of ACFGs.

2) Rule-based Learning

Schultz et al. [116] employ a special rule-based learning system [31] which is a set-valued extension of a rule inductive algorithm, the Repeated Incremental Pruning to Producing Error Reduction (RIPPER) [30]. For example, Schultz et al. [116] use this algorithm to learn malicious executables features (PE headers information) to construct a detection model to identify malicious executables.

3) Weighted Prefix Tree

Similar to AST, a prefix tree is a data structure that each non-root node is associated with bytes or instructions for a binary code to enable efficient information retrieval. Given a static execution path containing a n instructions, it can be represented in a prefix tree path from root to a child node with tree height of n. Byteweight [9] utilizes a weighted prefix tree approach to identify function entry point in a program. It proposes a program signature learning process using prefix tree and recognizes function entry pointer by simple matching binary code fragments with the corresponding learned signatures. First, the training data is constructed as a corpus of program binaries, which contain a set of functions with known function entry point and end point. Then, it builds weight prefix tree for each function from training data and the weights are learned by the likelihood that the instruction sequence corresponding to the path from the root node to this node is a function entry point in the training data set.

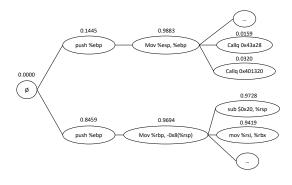


FIGURE 9. A sample of Prefix Tree [9]

Example. In a weighted prefix tree, defined in Byteweight, each non-root node specifically represents an instruction. As shown in Figure 9, for example, the weight of $\{push\ \%ebp\}$ is 0.8459, which means there are 84.59% of all sequences in with prefix of $\{push\ \%ebp\}$ were function entry point, while the other 15.41% were not.

C. DEEP LEARNING

In recent years, Artificial Neural Network (ANN), especially Deep Neural Network, has been applied to the BCA [121], and has shown better results than other methods. The advantage of Neural Network (NN) is that it can represent a binary analysis task, (e.g. using ACFG embedding to represent a binary function as we mentioned in Section III), as NN can train parameters in an end-to-end fashion so that it does not require too much prior domain knowledge. On the other hand, an NN-based BCA approach can be adaptive by design, as the input of NN can be arbitrary types of data into different application tasks. Table 7 gives the overall of current BCA frameworks based on deep learning

1) Recurrent neural network (RNN)

RNN is a type of ANN original proposed from Hopfield networks [64] in 1982. RNN has been proven as an effective approach for modeling a piece of sequential information, such as binary assembly code. Katz et al. [72] proposes the encoder-decoder RNN using the seq2seq model to generate a decompiler. From the token result discussed in the previous section, both source codes and binary tokens can be translated into integers according to the frequency of tokens. Then, these pairs of integers will be grouped into different buckets according to their length. RNN will take both source codes (C language) and corresponding binary code buckets as input and output a decompiler model.

Clone-Slicer [140] proposes a code clone detection framework based on RNN. It first parses assembly instructions into tokens and uses them as input to RNN to generate vector embeddings for each unique token in the lexical level. Then it utilizes recursive auto-encoder to combine the embeddings to generate code signature in syntax level. Here, we give an

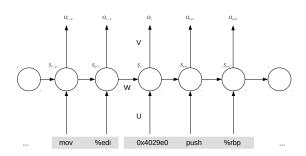


FIGURE 10. RNN learning process.

example of how to use RNN to model binary assembly code.

Example. As shown in Figure 10, there are 2 adjacent instructions which are [..., mov, %edi] and [0x4029e0, push, %rbp, ...]. The input of each node is a one-hot vector representing the current term in the disassembly code corpus, the hidden layer stores the current state and previously calculated results. Specifically, it can be obtained using the following equation:

$$s_t = f(Ux_t + Ws_{t-1}) (26)$$

The output is probability vectors to predict the distribution of the next input. The parameters $\{U,V,W\}$ are trained using back propagation through the time (BPTT) method in an RNN network [44]. Once RNN training is complete, each term in the code corpus will have a unique embedding U for further analysis.

Similarly, Shin et al. [121] also adopts RNN as its learning method for function recognition and the learning process is just like Xue et al. [140].

2) Deep Neural Network (DNN)

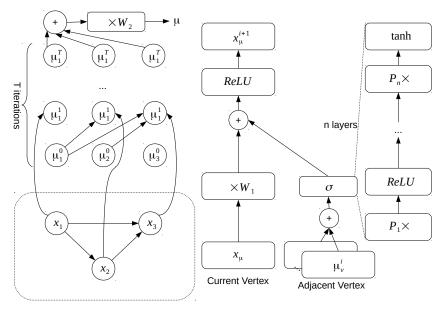
DNN is a complex non-linear ANN with multiple hidden layers. Its first implementation is back to 1989 by Lecun et al. [78]. Recently, DNN has been substantially applied in different NLP tasks and aim to improve the representation power of the abstractions (e.g., language words embeddings).

As mentioned in Section III-A2, Xu et al. [136] embed the whole ACFG through a DNN embedding network, then it implements a similarity detection based on the euclidean distance between the embeddings for two static functions that compiled in different architectures. We further present an example of such embedding process using DNN.



TABLE 7. Summary of deep learning in machine learning-based BCA.

Deep Learning	Title	Purpose	
Recurrent neural network	Clone-Slicer [140];	Detect Code Clone;	
Recuirent neural network	Shin et al. [121]	Recognize Function in Binary Program	
Deep Neural Network	Xu et al. [136]	Embed ACFGs	
Multiple Layer Perceptron	Liangboonprakong et al. [83]	Classify Malware Families	
One-Sided Perceptron	Gavriluţ et al. [54]	Detect Vulnerabilities	



A. Embedding Network

B. One Layer of Embedding Network

FIGURE 11. DNN embedding structure. [136]

Example. As shown in Figure 11, given a set of ACFG basic blocks feature vector, the embedding network will generate a feature vector to represent a basic block and its adjacent basic block in each DNN layer. In particular, a code graph with a set of vertex v (In this figure, there are three vertex x_1, x_2 and x_3). Then embedding μ_v^{t+1} is updated at each iteration as:

updated at each iteration as:
$$\mu_v^{t+1} = f(x_v, \sum_{v \in \mathcal{V}} \mu^t)$$

where f is a nonlinear function. In Figure 11, the function f is defined as:

function
$$f$$
 is defined as: $tanh(W_1x_v + \sigma \sum \mu_u)$

where x_v is a d-dimensional vector for graph node (or basic-block), W1 is a $d \times p$ matrix, and p is the embedding size as explained above. To make this transformation $\sigma(*)$ more refined, a n-layer neural network are used after as:

$$\sigma(l) = P_1 \times ReLU(P_2 \times ...ReLU(P_n l)))$$

where P_i is a $p \times p$ matrix, $ReLU$ is the activation function as $ReLU(x) = max\{0, x\}$.

For example, given the ACFG in Figure 7, the first layer's input will be the current vertex [0, 1, 10, 1, 11, 0, 11, 160.296] and the adjacent vertex is [0, 1, 1, 0, 2, 0, 10, 0.362]. In the second layer, the current vertex will be [0, 1, 1, 0, 2, 0, 10, 0.362] and adjacent vertex are [0, 1, 1, 0, 3, 0, 5, 0.19]. [1, 6, 21, 4, 32, 2, 5, 0.26] and so forth.

3) Multiple Layer Perceptron (MLP)

Multi-layer perceptron (MLP), a feed-forward neural network that consists of at least three layers (an input and an output layer with one or more hidden layers). Different from conventional neural networks, each node is using a nonlinear activation function (e.g., sigmoid function) in MLP except for the input nodes. Thus, it can handle non-linear separable data due to its multi-layers and non-linear activation.

Back to Section III-B, we mentioned Liangboonprakong et al. [83] use N-gram-based features to classify malware families. It then adapts MLP as one of their classification models. However, the results have shown the classification accuracy is not as good as other classification models, such as SVM.

4) One-Sided Perceptron

One-sided perceptron is a modified version of Perceptron. This algorithm first trains data with a chosen label and data sets will be separated into two part through learned linear separator. On the one side of separator, data will have that chosen label, while the others will have mixed labels. Gavriluţ et al. [54] propose one-sided perceptrons to

detect vulnerabilities in binaries. One-sided perceptrons is modified from perceptrons algorithm in [104] for malware detection purpose. In Gavriluţ et al. [54], the Perceptron Training Subroutine, One-sided Perceptron, and Kernelized One-sided Perceptron Algorithms are integrated together by a Cascade Classifier. The Cascade Classifier is a case of ensemble learning which each classifier in Cascade Classifier will collect the previous classifiers' output and learning data itself.

VI. APPLICATIONS

In this section, some applications of machine learning based BCA will be classified. Furthermore, we elaborate and compare the techniques used in each application in detail.

A. BINARY CODE CLONE DETECTION

Detecting similar code fragments, usually referred to as *code clones*, is an important task to understand software and detect duplicate code fragments. Many works have proposed various code clone detection frameworks for different purposes in the source code. For example, prior works make use of subsequence token matching, abstract syntax trees (ASTs) comparison or control flow graph analysis [8], [70]. Binary code clone detection is more difficult compared to detect code clones in source codes. As mentioned in the previous section, source codes leverage rich structural information such as syntax trees and variable names made available through source lines of program code comparing to binary codes. Due to this fundamental difficulty of binary code clone detection, machine learning has been adopted and proved as a sufficient approach.

Generally, there are five different clone types in terms of binaries. **Type I**: Identical code fragments that are copy/paste. **Type II**: Identical code fragments except for variations in identifiers, literals, and comments. **Type III**: Syntactically similar fragments with further modifications such as changed, added or removed statements with respect to each other. **Type IV**: Semantically equivalent code fragments that implement the same functionality. **Type V**: Crossplatform code fragments that are compiled from the same source code but in different platforms, e.g., x86, ARM, or MIPS.

Table 8 summaries the contrast of some binary code clone detection applications. We conducted experiments to analyze and compare the ability to detect different types of code clones. All experiments are performed on a 2.54 GHz Intel Xeon(R) CPU E5540 8-core server with 12 GByte of main memory. The operating system is Ubuntu 14.04 LTS. We measured the quality of code clones (in terms of clone types) that are detected from those clone detection tools. In the evaluation, we measure the types of code clones (five different types:Type I - Type V, defined in Section VI-A) that can be detected from those clone detection tools. For a fair comparison, we choose the same configuration to generate function-level code regions conducted on eight real-world software systems (in binary format) mentioned in

Reference [133]. Finally, to mitigate the bias, two judges (two authors from this paper) used a uniform set of guidelines to measure the similarity of code fragments.

As we can see, the majority of binary code clone detection frameworks are efficient to detect **Type I** and **Type II** clones. In particular, CFG based features can obviously show characteristics in the binary code and are able to detect **Type V** clones. For machine learning, discovRE [43] adopts K-NN due to faster set up time and less memory occupy compared with SVM. Xu et al. [136] introduce Neural Network because it can quickly retrain the data set. Mostly, deep learning techniques have been applied in the binary code clone detection and can be used to detect. **Type IV** clones. Clone-Slicer [140] first proposes a binary clone detector using RNN. The general idea is similar to use RNN for NLP tasks. Here, we give an example of how to apply deep learning to detect binary code clones.

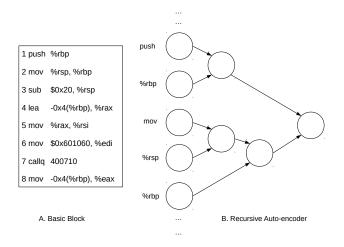


FIGURE 12. Code clone detection process by Xue et al. [140]

Example. As shown in Figure 12, given instructions in a basic block, the recursive auto-encoder will embed vectors into an embedding vector. It shows an execution path including a total of 8 instructions. Clone-Slicer makes use of a greedy method to combine the embeddings. For instance, the embedding for the first instruction $(push \mbox{\%} rbp)$ is encoded from terms embeddings $[push; \mbox{\%} rbp]$. For the rest of the instructions, it repeats the same process until the end of the given execution path.

B. FUNCTION RECOGNITION

In binary code, only part of instructions can be extracted since different optimizations may have been made during program compiling time (e.g. inline functions). It is a difficult task to identify the boundary of each basic block and further find the entry point and the end point of functions. As mentioned in Section III, FEP features are used as inputs for the machine learning model to deal with this problem. Using machine learning, each boundary can be easily found. Table 9



TABLE 8. Binary code clone detection.

Title	Year	Features	ML Model	Type I	Type II	Type III	Type IV	Type V
Saebjornsen et al. [110]	2009	Tokens	Clustering	\checkmark	\checkmark			
David et al. [39]	2014	CFG & Execution trace	Clustering	\checkmark	\checkmark			
Esh [38]	2016	Instructions	Logistic function	\checkmark	\checkmark	\checkmark		
discovRE. [43]	2016	CFG	K-NN	\checkmark	\checkmark	\checkmark		
Gemini [136]	2017	ACFG	Neural Network	\checkmark	\checkmark			\checkmark
Clone Hunter [139]	2018	Tokens	Clustering	\checkmark	\checkmark			
Clone-Slicer [140]	2018	Tokens	Recursive Neural Network (RNN)	\checkmark	\checkmark	\checkmark	\checkmark	

lists several existing works for the function recognition in static binary codes.

Rosenblum et al. [106] and Rosenblum et al. [109] both set FEP based features and Idiom feature as the characteristic of binary code. Rosenblum et al. [106] use MRF model interface, while Rosenblum et al. [109] adopt CRF model interface as the learning model. The goal of these two papers is FEP identification. Besides, Byteweight [9] has the same goal which is to find the function entry points. It adopts a weight prefix tree to learning the CFG based features. Shin et al. [121] propose RNN as the ML model to learn tokens of byte sequences. FID [130] proposes a ensemble learning using LinearSVC, AdaBoost, and GradientBoosting to recognize function.

C. MALWARE DETECTION

The software security system has become more complex due to the growing software scale and complexity. Prior works have shown that there are about 5 to 20 bugs per 1,000 lines of software code [84]. To reduce the number of vulnerabilities in software systems, malware detection is becoming the focus of BCA research.

Identifying vulnerabilities in binaries have been studied for over 20 years, the main research consists of three major directions: static analysis, dynamic analysis, and hybrid method (the combination of static and dynamic). Tools for malware detection have been deployed to all stages of software development to reduce the damages caused by software security issues. To evaluate malware detection systems, we use two common measurements:

- 1. True Positives Rate (TPR), the number of malicious executable examples classified as malicious executables.
- 2. False Positives Rate (FPR), the number of benign programs classified as malicious executables.

We note that the reported TPR and FPR numbers vary in existing malware detection tools, that is because different tools may be used for different purposes (for example, some tools are proposed to detect memory-related vulnerable programs, some tools are to detect crytovirus, etc.). On the other hand, different tools utilize various types of features and machine learning analysis techniques. Thus, the performance of a malware detection tool can be affected by the different types of machines they used for evaluation, the hyperparameters

in machine learning models (e.g., training iterations, vector embedding depth and size and so on), the type and the size of training and testing data. This results in that we cannot do a one-to-one simple comparison. Therefore, we report TPR and FPR into three different levels as High/H, Medium/M and Low/L respectively. Table 12 shows the range of those levels. .

Table 10 summarizes some widely used malware detection tools for binary executables. For instance, VDISCOVER has an FPR as H (31%), which is the highest FPR in this list. That is because it is developed to detect not only malware in large-scale programs, but to predict if the bugs are exploitable or probably exploitable. This can be limited by the amount of training data for machine learning model and require both static and dynamic (e.g., runtime information) features. We further compare the experiment setup in those malware detection systems in detail, as shown in Table 11. As we can see, most of those works chose a larger amount of malicious binaries than clean/benign binaries for training their systems. On the other hand, the cross-validation approach is a common method to evaluate the performance. Finally, the training time is not always reported. That is because the training for machine learning is mainly an offline process, which does not consume the online resources. Thus, it is not an important experiment affecting factor.

Schultz et al. [116] use RIPPER and different Bayes models learning PE features and token of byte sequence to detect vulnerabilities. Gavriluct et al. [54] direct learn the binary malware via the one-sided perceptron. Rieck et al. [103] generates a vulnerability detector through the Hierarchal Clustering and Nearest prototype classification. Liangboonprakong et al. [83] adopt both a decision tree C4.5, a multilayer perceptron and SVM to learn the string pattern. Saxe et al. [112] learn vulnerabilities through DNN. Shijo et al. [120] adopt both SVM and Random Forest. Genius [47] searches bugs via spectral clustering. VDISCOVER [57] searches vulnerabilities through learning the static and dynamic calling sequence for c library of samples via the logistic regression model, MLP and Random Forest. Zak et al. [149] learn malware through two kinds of n-gram features. The first is sectional byte n-gram features which are byte sequences of PE features and the second is assembly n-gram features which are assembly code instructions. RMVC [122] first translates the assembly language into an image through

TABLE 9. Function Recognition.

Title	Year	Features	ML Model
Rosenblum et al. [106]	2007	FEP based and Idiom features	MRF model interface
Rosenblum et al. [109]	2008	FEP based and Idiom features	CRF model interface
Byteweight [9]	2014	CFG	Weight Prefix Tree
Shin et al. [121]	2015	Byte Sequences	RNN
FID [130]	2017	Lexical, Syntactic and Stack features	Linear SVC, AdaBoost and GradientBoosting

TABLE 10. The comparison of classification performance in malware detection tools.

Title	Year	Features	ML Model	TPR	FPR
Schultz et al. [116]	2001	PE features and Byte sequence	RIPPER, Native Bayes model and Multi- Native Bayes model	High	Low
Gavriluct et al. [54]	2009	N/A	One-Sided Perceptron	High	Medium
Rieck et al. [103]	2011	MIST	Hierarchical Clustering and Nearest prototye classification	Not Applicable	Not Applicable
Liangboonprakong et al. [83]	2013	String Pattern	C4.5, Multilayer perceptron and SVM	High	Not Applicable
Saxe et al. [112]	2015	Byte Histogram Feature and PE Features	DNN	High	Low
Shijo et al. [120]	2015	PSI and API-calls	SVM and Random Forest	High	Low
Zak et al. [149]	2017	Sectional Byte N-grams and Assembly N-gram features	Elastic-Net Regularized Logistic Regression and Stacking	High	Not Applicable
RMVC [122]	2018	Opcodes	RNN and CNN	Medium	Low
Liu et al. [87]	2019	Image Features	MLP, KNN, and Random Forest	Medium	Not Applicable

TABLE 11. The comparison of experiment affecting factors in malware detection tools.

Title	Training data size		Testing data size		Evaluation Appraoch	Training Time
	#malicious binaries	#clean binaries	#malicious binaries	#clean binaries	Evaluation Appraich	Training Time
Schultz et al. [116]	3,265	1,001	206	38	cross-validation	Not Available
Gavriluct et al. [54]	7,822	415	2,581	137	cross-validation	22.75 mins
Rieck et al. [103]	33,698	Not Available	Not Available	Not Available	Metrics of precision and recall	Not Available
Liangboonprakong et al. [83]	9,759	2,440	1,950	488	Receiver operating characteristics (ROC)	Not Available
Saxe et al. [112]	350,016	81,910	Not Available	Not Available	cross-validation	40 mins
Shijo et al. [120]	997	490	Not Available	Not Available	Metrics of precision and recall	Not Available
Zak et al. [149]	200,000	200,000	40,000	37,349	Metrics of precision and recall	Not Available
RMVC [122]	4,133	Not Available	894	Not Available	Metrics of precision and recall	Not Available
Liu et al. [87]	36,736	Not Available	Not Available	Not Available	Metrics of precision and recall	Not Available

TABLE 12. Ranges of reported TPR and FPR for malware detection.

	High	Medium	Low
TPR	100% ~95%	95% ~75%	<75%
FPR	>15%	15% ~5%	<5%

RNN and hash algorithm Minhash [17], then uses CNN to learn image features and constructed a model for the malware identification.

D. VULNERABILITY DISCOVERY

Machine learning-based BCAs are also applied successfully in vulnerability discovery field. The existing vulnerability analysis methods based on machine-learning can be categorized into three different program analysis methods: (1) vulnerability analysis in the lexical level; (2) vulnerability analysis in the syntax level; (3) vulnerability analysis in the semantic level. Table 13 summarizes several distinguished works for vulnerability discovery, with respect of machine learning model used, analysis method, and the types of vulnerabilities that are detected. As we can see, semantic program analysis outperforms the other two analysis approaches in general, with the ability to detect diverse bugs and higher accuracy.

For example, Fabian et al. [143] propose a detection framework for automatically inferring search patterns for taint-style vulnerabilities. The inferred patterns are derived through tainting by identifying corresponding source-sink APIs and constructs patterns that model the control flow graph in binaries. The results show the inferred patterns reduce the amount of code to inspect for finding known



TABLE 13. Vulnerabilities discovery

Title	Year	Features	ML Model	Analysis Type	Type of vulnerabilities detected
Padmanabhuni et al. [97]	2015	CFG-based Fea- tures	Native Bayes, MLP, Sim- ple Logistic, and Sequen- tial Minimum Optimiza- tion	Syntax-level	Buffer overflow
Yamaguchi Fabian et al. [143]	2015	CFG-based Fea- tures	Clustering	Semantic-level	Memory corruption
Genius [47]	2016	ACFG	Spectral Clustering	Syntax level	Buffer/Heap/Stack overflow; Null pointer deference; Double free
VDISCOVER [57]	2016	Dynamic and static features	logistic regression, MLP of single hidden layer and random forest	Lexical-level	Buffer/Heap/Stack overflow; Null pointer deference; Double free; Use after free
NeuFuzz [131]	2019	Binary Programs	DNN	Semantic-level	Buffer/Heap/Stack overflow; Null pointer deference; Invalid memory access
Change et al. [27]	2019	Execution Paths	RNN	Semantic-level	Buffer/Heap/Stack/Integer overflow
PATCHDETECTOR [48]	2019	Tokens	Deep feed-forward Neural Network	Semantic-level	Buffer/Heap/Stack overflow

vulnerabilities by over 95% and are able to identify multiple unknown types of vulnerabilities as well.

E. AUTHORSHIP RECOGNITION

Authorship means the creation of a piece of code and its attribution that will threat the privacy and security community. To identify the author of a certain program by coding style without any source code or increase the accuracy, binary code is adopted for authorship recognition. Table 14 shows the contrast of Authorship recognition. Two papers all use features related to instructions. In Rosenblum et al. [107], Idioms and graphlets can reflect order and detail of instructions, while Caliskan et al. [20] directly use instructions as features. This means that the instruction is more likely to reflect the style of code by different authors. Meng et al. [91] construct a classification model via learning instructions, CFG, and data flow to identify basic block level authorship in a binary code.

F. OTHER TYPES OF APPLICATIONS

Besides the applications we have mentioned above, there are several other works using machine learning based BCA frameworks for other purposes. We list some distinguished other types of applications in Table 15. Hosfelt et al. [65] test the ability of Cryptographic algorithm classification of learning algorithm SVM, Naive Bayes model, Decision Tree, and K-means Clustering. Katz et al. [72] create a tool to decompilation via RNN. Rosenblum et al. [105] use SVM to learn the compiler information and further recovers tool chain provenance.

VII. FUTURE RESEARCH DIRECTIONS

In this section, we discuss several possible directions for future work in BCA, including deep learning based BCA, and joint statistical and formal learning approaches to improve the robustness of BCA.

A. DEEP LEARNING

Deep learning has demonstrated a great potential in various domains. Relating to software analysis, researchers have successfully applied deep learning for problems like malware detection [7], [112] and binary reverse [28]. More and more works are leveraging these advanced machine learning models for BCA.

LEMNA [59], a deep learning-based BCA framework, can take an input data sample and generates a small set of interpretable features to explain how the input sample is classified. The core idea is to approximate a local area of the complex deep learning decision boundary using a simple interpretable model. In a separate line of work, INNEREYE [152] borrows ideas from NLP to provide a solution for two important code similarity comparison problems. (I) Cross-platform binary code similarity detection; and (II) given a piece of binary code of interest, determining if it is contained in another piece of code compiled from a different instruction architecture set (ISA). Furthermore, MORPH [137] proposes an interactive program feature customization framework by leveraging deep learning technique to map dynamic execution trace to static binary functions and binary rewriting to remove unused program features.

These works are only the initial steps towards developing sophisticated and highly automated BCA models/tools through deep learning. By making the progress of developing machine learning models and address unique challenges arising from BCA, more efforts can make a positive contribution to building reliable deep learning systems for critical BCA applications.

B. JOINT STATISTICAL AND FORMAL LEARNING

As mentioned in Section II, The two lines of BCA techniques alone have certain fundamental limitations. 1. Pure statistical methods rely on probabilistic inference and often fail to guarantee complete accuracy. Any conclusions derived from sampling the runtime program states can offer only limited visibility and are prone to false alarms. As a result,



TABLE 14. Authorship recognition.

Title	Year	Features	ML Model
Rosenblum et al. [107]	2011	Idiom and graphlets features	SVM and LMNN
Caliskan et al. [20]	2015	Instruction feature	Random forest
Meng et al. [91]	2017	Instruction, data flow and context features	CRF and SVM

TABLE 15. Other types of applications.

Title	Features	ML Model	Purpose
Hosfelt et al. [65]	Instruction, Category feature	SVM, Native Bayes model, Decision Tree and K-means Clustering	Cryptographic algorithm classification
Katz et al. [72]	String	RNN	Decompilation
Rosenblum et al. [105]	FEP based features	SVM	Recovering Toolchain Provenance

considerable human effort is still required to verify the results from statistical analysis. 2. Formal methods require exhaustive analysis along with all paths in the application code, which can be prohibitively expensive in terms of time and resources. As such, strict symbolic execution methods can be less effective in analyzing software at-scale.

Recently, some researchers have proposed a new type of BCA framework, which integrates statistical and formal methods to harness the advantages of both techniques to perform rigorous code analysis in binary executables while maintaining scalability and swiftness. Statsym [146] explores the use of statistical data from faulty execution runs to swiftly identify vulnerable program paths in an application's source code. SIMBER [138] used statistical data from program execution runs to determine the safety of array accesses, and eliminate array bound checks in program locations where it is deemed redundant. We note that these joint learning techniques were performed at source code level.

Clone-Hunter [139] develops a joint learning framework to rapidly remove redundant array bound checks in binaries. It utilizes clustering algorithms from machine learning to detect binary code clones. Then, binary symbolic execution is used to verify if the samples within an identified cluster have redundant bound checks. If machine learning algorithms are able to cluster identical codes efficiently, this joint learning method enables a highly automated and scalable redundant bound check elimination process. Clone-Slicer [140] proposes a similar formal verification idea to verify if two binary clone clones detected from a machine learning module are true positives in terms of memory safety.

This hybrid (or joint) formal-statistical learning technique can add another important dimension to Machine-Learning-based BCA, potentially delivering both the effectiveness of statistical analysis and guarantees from symbolic execution.

VIII. CONCLUSION

Binary Code Analysis techniques have given us the opportunities to analyze binary executables without access to the source code, and has notable applications in numerous domains like code clone detection, malware detection, software testing and so on. With the help of Machine learning techniques, BCA has been significantly spedup that helps better understand binary program behavior in a rapid manner, secure software systems, and troubleshoot errors during system runtime.

This article has discussed some key aspects and challenges of BCA based on machine learning, presenting for a broad audience the basic design principles of BCA frameworks. We hope this comparative study will help non-experts or other researchers to grasp the background knowledge and related techniques, inspiring new novel ideas and further works in this important direction.

REFERENCES

- Rakesh Agrawal, Ramakrishnan Srikant, et al. Fast algorithms for mining association rules. In Proc. 20th int. conf. very large data bases, VLDB, volume 1215, pages 487–499, 1994.
- [2] Murugappan Alagappan, Jeyavijayan Rajendran, Miloš Doroslovački, and Guru Venkataramani. Dfs covert channels on multi-core platforms. In 2017 IFIP/IEEE International Conference on Very Large Scale Integration (VLSI-SoC), pages 1–6. IEEE, 2017.
- [3] Shahid Alam, Issa Traore, and Ibrahim Sogukpinar. Annotated control flow graph for metamorphic malware detection. The Computer Journal, 58(10):2608–2621, 2015.
- [4] Frances E Allen. Control flow analysis. In ACM Sigplan Notices, volume 5, pages 1–19. ACM, 1970.
- [5] Mohamed Almorsy, John Grundy, and Amani S Ibrahim. Supporting automated vulnerability analysis using formalized vulnerability signatures. In Automated Software Engineering (ASE), 2012 Proceedings of the 27th IEEE/ACM International Conference on, pages 100–109. IEEE, 2012.
- [6] Khaled Alsabti, Sanjay Ranka, and Vineet Singh. An efficient k-means clustering algorithm. 1997.
- [7] Daniel Arp, Michael Spreitzenbarth, Malte Hubner, Hugo Gascon, Konrad Rieck, and CERT Siemens. Drebin: Effective and explainable detection of android malware in your pocket. In Ndss, volume 14, pages 23–26, 2014.
- [8] Brenda S Baker. Parameterized duplication in strings: Algorithms and an application to software maintenance. SIAM Journal on Computing, 26(5):1343–1362, 1997.
- [9] Tiffany Bao, Johnathon Burket, Maverick Woo, Rafael Turner, and David Brumley. Byteweight: Learning to recognize functions in binary code. USENIX, 2014.
- [10] Elena Gabriela Barrantes, David H Ackley, Trek S Palmer, Darko Stefanovic, and Dino Dai Zovi. Randomized instruction set emulation to disrupt binary code injection attacks. In Proceedings of the 10th ACM



- conference on Computer and communications security, pages 281–289. ACM, 2003.
- [11] Ulrich Bayer, Paolo Milani Comparetti, Clemens Hlauschek, Christopher Kruegel, and Engin Kirda. Scalable, behavior-based malware clustering. In NDSS, volume 9, pages 8–11. Citeseer, 2009.
- [12] Ulrich Bayer, Christopher Kruegel, and Engin Kirda. TTAnalyze: A tool for analyzing malware. na, 2006.
- [13] William A Belson. Matching and prediction on the principle of biological classification. Applied statistics, pages 65–75, 1959.
- [14] Michael R. Berthold, Nicolas Cebron, Fabian Dill, Thomas R. Gabriel, Tobias Kötter, Thorsten Meinl, Peter Ohl, Christoph Sieb, Kilian Thiel, and Bernd Wiswedel. KNIME: The Konstanz Information Miner. In Studies in Classification, Data Analysis, and Knowledge Organization (GfKL 2007). Springer, 2007.
- [15] Ulrich Bodenhofer, Andreas Kothmeier, and Sepp Hochreiter. Apcluster: an r package for affinity propagation clustering. Bioinformatics, 27(17):2463–2464, 2011.
- [16] Bernhard E Boser, Isabelle M Guyon, and Vladimir N Vapnik. A training algorithm for optimal margin classifiers. In Proceedings of the fifth annual workshop on Computational learning theory, pages 144–152. ACM, 1992.
- [17] Andrei Z Broder. On the resemblance and containment of documents. In Proceedings. Compression and Complexity of SEQUENCES 1997 (Cat. No. 97TB100171), pages 21–29. IEEE, 1997.
- [18] David Brumley, Cody Hartwig, Zhenkai Liang, James Newsome, Dawn Song, and Heng Yin. Automatically identifying trigger-based behavior in malware. In Botnet Detection, pages 65–88. Springer, 2008.
- [19] Juan Caballero, Noah M Johnson, Stephen McCamant, and Dawn Song. Binary code extraction and interface identification for security applications. Technical report, CALIFORNIA UNIV BERKELEY DEPT OF ELECTRICAL ENGINEERING AND COMPUTER SCIENCE, 2009.
- [20] Aylin Caliskan-Islam, Fabian Yamaguchi, Edwin Dauber, Richard Harang, Konrad Rieck, Rachel Greenstadt, and Arvind Narayanan. When coding style survives compilation: De-anonymizing programmers from executable binaries. arXiv preprint arXiv:1512.08546, 2015.
- [21] Silvio Cesare and Yang Xiang. Classification of malware using structured control flow. In Proceedings of the Eighth Australasian Symposium on Parallel and Distributed Computing-Volume 107, pages 61–70. Australian Computer Society, Inc., 2010.
- [22] Chih-Chung Chang and Chih-Jen Lin. Libsvm: a library for support vector machines. ACM transactions on intelligent systems and technology (TIST), 2(3):27, 2011.
- [23] Jie Chen, Guru Venkataramani, and H Howie Huang. Repram: Re-cycling pram faulty blocks for extended lifetime. In IEEE/IFIP International Conference on Dependable Systems and Networks (DSN 2012), pages 1–12. IEEE, 2012.
- [24] Jie Chen, Guru Venkataramani, and H Howie Huang. Exploring dynamic redundancy to resuscitate faulty pcm blocks. ACM Journal on Emerging Technologies in Computing Systems (JETC), 10(4):31, 2014.
- [25] Yurong Chen, Tian Lan, and Guru Venkataramani. Damgate: Dynamic adaptive multi-feature gating in program binaries. In Proceedings of the 2017 Workshop on Forming an Ecosystem Around Software Transformation, pages 23–29. ACM, 2017.
- [26] Yurong Chen, Shaowen Sun, Tian Lan, and Guru Venkataramani. Toss: Tailoring online server systems through binary feature customization. 2018.
- [27] Liang Cheng, Yang Zhang, Yi Zhang, Chen Wu, Zhangtan Li, Yu Fu, and Haisheng Li. Optimizing seed inputs in fuzzing with machine learning. arXiv preprint arXiv:1902.02538, 2019.
- [28] Zheng Leong Chua, Shiqi Shen, Prateek Saxena, and Zhenkai Liang. Neural nets can learn function type signatures from binaries. In Proceedings of the 26th USENIX Conference on Security Symposium, Security, volume 17, 2017.
- [29] Cristina Cifuentes. Partial automation of an integrated reverse engineering environment of binary code. In wcre, pages 50–56, 1996.
- [30] William W Cohen. Fast effective rule induction. In Machine Learning Proceedings 1995, pages 115–123. Elsevier, 1995.
- [31] William W Cohen. Learning trees and rules with set-valued features. In AAAI/IAAI, Vol. 1, pages 709–716, 1996.
- [32] Kevin Coogan, Saumya Debray, Tasneem Kaochar, and Gregg Townsend. Automatic static unpacking of malware binaries. In Reverse Engineering, 2009. WCRE'09. 16th Working Conference on, pages 167–176. IEEE, 2009.

- [33] Corinna Cortes and Vladimir Vapnik. Support-vector networks. Machine learning, 20(3):273–297, 1995.
- [34] Baojiang Cui, Jiansong Li, Tao Guo, Jianxin Wang, and Ding Ma. Code comparison system based on abstract syntax tree. In 2010 3rd IEEE International Conference on Broadband Network and Multimedia Technology (IC-BNMT), pages 668–673. IEEE, 2010.
- [35] Hanjun Dai, Bo Dai, and Le Song. Discriminative embeddings of latent variable models for structured data. In International Conference on Machine Learning, pages 2702–2711, 2016.
- [36] Jianyong Dai, Ratan K Guha, and Joohan Lee. Efficient virus detection using dynamic instruction sequences. JCP, 4(5):405–414, 2009.
- [37] Marc Damashek. Gauging similarity with n-grams: Languageindependent categorization of text. Science, 267(5199):843–848, 1995.
- [38] Yaniv David, Nimrod Partush, and Eran Yahav. Statistical similarity of binaries. ACM SIGPLAN Notices, 51(6):266–280, 2016.
- [39] Yaniv David and Eran Yahav. Tracelet-based code search in executables. Acm Sigplan Notices, 49(6):349–360, 2014.
- [40] Thomas G Dietterich. An experimental comparison of three methods for constructing ensembles of decision trees: Bagging, boosting, and randomization. Machine learning, 40(2):139–157, 2000.
- [41] Ioannis Doudalis, James Clause, Guru Venkataramani, Milos Prvulovic, and Alessandro Orso. Effective and efficient memory protection using dynamic tainting. IEEE Transactions on Computers, 61(1):87–100, 2012.
- [42] Richard O Duda, Peter E Hart, and David G Stork. Pattern classification. John Wiley & Sons, 2012.
- [43] Sebastian Eschweiler, Khaled Yakdan, and Elmar Gerhards-Padilla. discovre: Efficient cross-architecture identification of bugs in binary code. In NDSS, 2016.
- [44] Mark Everingham, Andrew Zisserman, Christopher KI Williams, Luc Van Gool, Moray Allan, Christopher M Bishop, Olivier Chapelle, Navneet Dalal, Thomas Deselaers, Gyuri Dorkó, et al. The 2005 pascal visual object classes challenge. In Machine Learning Challenges. Evaluating Predictive Uncertainty, Visual Object Classification, and Recognising Tectual Entailment, pages 117–176. Springer, 2006.
- [45] Rong-En Fan, Kai-Wei Chang, Cho-Jui Hsieh, Xiang-Rui Wang, and Chih-Jen Lin. Liblinear: A library for large linear classification. Journal of machine learning research, 9(Aug):1871–1874, 2008.
- [46] Qian Feng, Minghua Wang, Mu Zhang, Rundong Zhou, Andrew Henderson, and Heng Yin. Extracting conditional formulas for cross-platform bug search. In Proceedings of the 2017 ACM on Asia Conference on Computer and Communications Security, pages 346–359. ACM, 2017.
- [47] Qian Feng, Rundong Zhou, Chengcheng Xu, Yao Cheng, Brian Testa, and Heng Yin. Scalable graph-based bug search for firmware images. In Proceedings of the 2016 ACM SIGSAC Conference on Computer and Communications Security, pages 480–491. ACM, 2016.
- [48] Qian Feng, Rundong Zhou, Yanhui Zhao, Jia Ma, Yifei Wang, Na Yu, Xudong Jin, Jian Wang, Ahmed Azab, and Peng Ning. Learning binary representation for automatic patch detection. In 2019 16th IEEE Annual Consumer Communications & Networking Conference (CCNC), pages 1–6. IEEE, 2019.
- [49] Ivan Firdausi, Alva Erwin, Anto Satriyo Nugroho, et al. Analysis of machine learning techniques used in behavior-based malware detection. In Advances in Computing, Control and Telecommunication Technologies (ACT), 2010 Second International Conference on, pages 201–203. IEEE, 2010.
- [50] Stephanie Forrest, Steven A Hofmeyr, Anil Somayaji, and Thomas A Longstaff. A sense of self for unix processes. In Security and Privacy, 1996. Proceedings., 1996 IEEE Symposium on, pages 120–128. IEEE, 1996
- [51] Yoav Freund and Llew Mason. The alternating decision tree learning algorithm. In icml, volume 99, pages 124–133, 1999.
- [52] Brendan J Frey and Delbert Dueck. Clustering by passing messages between data points. science, 315(5814):972–976, 2007.
- [53] Grigori Fursin, Cupertino Miranda, Olivier Temam, Mircea Namolaru, Elad Yom-Tov, Ayal Zaks, Bilha Mendelson, Edwin Bonilla, John Thomson, Hugh Leather, et al. Milepost gcc: machine learning based research compiler. In GCC summit, 2008.
- [54] Dragoş Gavriluţ, Mihai Cimpoeşu, Dan Anton, and Liviu Ciortuz. Malware detection using machine learning. In Computer Science and Information Technology, 2009. IMCSIT'09. International Multiconference on, pages 735–741. IEEE, 2009.
- [55] Teofilo F Gonzalez. Clustering to minimize the maximum intercluster distance. Theoretical Computer Science, 38:293–306, 1985.

- [56] Anjana Gosain and Ganga Sharma. A survey of dynamic program analysis techniques and tools. In Proceedings of the 3rd International Conference on Frontiers of Intelligent Computing: Theory and Applications (FICTA) 2014, pages 113–122. Springer, 2015.
- [57] Gustavo Grieco, Guillermo Luis Grinblat, Lucas Uzal, Sanjay Rawat, Josselin Feist, and Laurent Mounier. Toward large-scale vulnerability discovery using machine learning. In Proceedings of the Sixth ACM Conference on Data and Application Security and Privacy, pages 85–96. ACM, 2016.
- [58] Haoran Guo, Jianmin Pang, Yichi Zhang, Feng Yue, and Rongcai Zhao. Hero: A novel malware detection framework based on binary translation. In Intelligent Computing and Intelligent Systems (ICIS), 2010 IEEE International Conference on, volume 1, pages 411–415. IEEE, 2010.
- [59] Wenbo Guo, Dongliang Mu, Jun Xu, Purui Su, Gang Wang, and Xinyu Xing. Lemna: Explaining deep learning based security applications. In Proceedings of the 2018 ACM SIGSAC Conference on Computer and Communications Security, pages 364–379. ACM, 2018.
- [60] Mark Hall, Eibe Frank, Geoffrey Holmes, Bernhard Pfahringer, Peter Reutemann, and Ian H Witten. The weka data mining software: an update. ACM SIGKDD explorations newsletter, 11(1):10–18, 2009.
- [61] John A Hartigan and Manchek A Wong. Algorithm as 136: A k-means clustering algorithm. Journal of the Royal Statistical Society. Series C (Applied Statistics), 28(1):100–108, 1979.
- [62] Tin Kam Ho. Random decision forests. In Document analysis and recognition, 1995., proceedings of the third international conference on, volume 1, pages 278–282. IEEE, 1995.
- [63] Jeffrey K Hollingsworth, Barton Paul Miller, and Jon Cargille. Dynamic program instrumentation for scalable performance tools. In Scalable High-Performance Computing Conference, 1994., Proceedings of the, pages 841–850. IEEE, 1994.
- [64] John J Hopfield. Neural networks and physical systems with emergent collective computational abilities. Proceedings of the national academy of sciences, 79(8):2554–2558, 1982.
- [65] Diane Duros Hosfelt. Automated detection and classification of cryptographic algorithms in binary programs through machine learning. arXiv preprint arXiv:1503.01186, 2015.
- [66] Yikun Hu, Yuanyuan Zhang, Juanru Li, and Dawu Gu. Binary code clone detection across architectures and compiling configurations. In Proceedings of the 25th International Conference on Program Comprehension, pages 88–98. IEEE Press, 2017.
- [67] OECD Insights and Increase Revenue. The internet of things, 2017.
- [68] Rafiqul Islam, Ronghua Tian, Lynn Batten, and Steve Versteeg. Classification of malware based on string and function feature selection. In Cybercrime and Trustworthy Computing Workshop (CTC), 2010 Second, pages 9–17. IEEE, 2010.
- [69] Rafiqul Islam, Ronghua Tian, Lynn M Batten, and Steve Versteeg. Classification of malware based on integrated static and dynamic features. Journal of Network and Computer Applications, 36(2):646–656, 2013.
- [70] Lingxiao Jiang, Ghassan Misherghi, Zhendong Su, and Stephane Glondu. Deckard: Scalable and accurate tree-based detection of code clones. In Proceedings of the 29th international conference on Software Engineering, pages 96–105. IEEE Computer Society, 2007.
- [71] Tapas Kanungo, David M Mount, Nathan S Netanyahu, Christine D Piatko, Ruth Silverman, and Angela Y Wu. An efficient k-means clustering algorithm: Analysis and implementation. IEEE Transactions on Pattern Analysis & Machine Intelligence, (7):881–892, 2002.
- [72] Deborah S Katz, Jason Ruchti, and Eric Schulte. Using recurrent neural networks for decompilation. In 2018 IEEE 25th International Conference on Software Analysis, Evolution and Reengineering (SANER), pages 346–356. IEEE, 2018.
- [73] Michael Kearns and Yishay Mansour. On the boosting ability of topdown decision tree learning algorithms. Journal of Computer and System Sciences, 58(1):109–128, 1999.
- [74] Mazen Kharbutli, Xiaowei Jiang, Yan Solihin, Guru Venkataramani, and Milos Prvulovic. Comprehensively and efficiently protecting the heap. ACM SIGOPS Operating Systems Review, 40(5):207–218, 2006.
- [75] Johannes Kinder, Florian Zuleger, and Helmut Veith. An abstract interpretation-based framework for control flow reconstruction from binaries. In International Workshop on Verification, Model Checking, and Abstract Interpretation, pages 214–228. Springer, 2009.
- [76] Rainer Koschke, Raimar Falke, and Pierre Frenzel. Clone detection using abstract syntax suffix trees. In 2006 13th Working Conference on Reverse Engineering, pages 253–262. IEEE, 2006.

- [77] Christopher Kruegel, William Robertson, Fredrik Valeur, and Giovanni Vigna. Static disassembly of obfuscated binaries. In USENIX security Symposium, volume 13, pages 18–18, 2004.
- [78] Yann LeCun, Bernhard Boser, John S Denker, Donnie Henderson, Richard E Howard, Wayne Hubbard, and Lawrence D Jackel. Backpropagation applied to handwritten zip code recognition. Neural computation, 1(4):541–551, 1989.
- [79] JongHyup Lee, Thanassis Avgerinos, and David Brumley. Tie: Principled reverse engineering of types in binary programs. 2011.
- [80] Wenke Lee, Salvatore J Stolfo, and Philip K Chan. Learning patterns from unix process execution traces for intrusion detection. In AAAI Workshop on AI Approaches to Fraud Detection and Risk Management, pages 50–56, 1997.
- [81] Dor Levy and Lior Wolf. Learning to align the source code to the compiled object code. In Proceedings of the 34th International Conference on Machine Learning-Volume 70, pages 2043–2051. JMLR. org, 2017.
- [82] Yongbo Li, Fan Yao, Tian Lan, and Guru Venkataramani. Sarre: semantics-aware rule recommendation and enforcement for event paths on android. IEEE Transactions on Information Forensics and Security, 11(12):2748–2762, 2016.
- [83] Chatchai Liangboonprakong and Ohm Sornil. Classification of malware families based on n-grams sequential pattern features. In Industrial Electronics and Applications (ICIEA), 2013 8th IEEE Conference on, pages 777–782. IEEE, 2013.
- [84] Martin C Libicki, Lillian Ablon, and Tim Webb. The defender's dilemma: Charting a course toward cybersecurity. Rand Corporation, 2015.
- [85] Zhiqiang Lin, Xiangyu Zhang, and Dongyan Xu. Automatic reverse engineering of data structures from binary execution. In Proceedings of the 11th Annual Information Security Symposium, page 5. CERIAS-Purdue University, 2010.
- [86] Cullen Linn and Saumya Debray. Obfuscation of executable code to improve resistance to static disassembly. In Proceedings of the 10th ACM conference on Computer and communications security, pages 290–299. ACM, 2003.
- [87] Ya-shu Liu, Yu-Kun Lai, Zhi-Hai Wang, and Han-Bing Yan. A new learning approach to malware classification using discriminative feature extraction. IEEE Access, 7:13015–13023, 2019.
- [88] Stuart Lloyd. Least squares quantization in pcm. IEEE transactions on information theory, 28(2):129–137, 1982.
- [89] Chi-Keung Luk, Robert Cohn, Robert Muth, Harish Patil, Artur Klauser, Geoff Lowney, Steven Wallace, Vijay Janapa Reddi, and Kim Hazelwood. Pin: building customized program analysis tools with dynamic instrumentation. In Acm sigplan notices, volume 40, pages 190–200. ACM, 2005.
- [90] Larry J McKenzie, Michael S Trevisan, Denny C Davis, and Steven W Beyerlein. Capstone design courses and assessment: A national study. In Proceedings of the 2004 American Society of Engineering Education Annual Conference & Exposition, pages 1–14, 2004.
- [91] Xiaozhu Meng, Barton P Miller, and Kwang-Sung Jun. Identifying multiple authors in a binary program. In European Symposium on Research in Computer Security, pages 286–304. Springer, 2017.
- [92] Peter Miller. Hexdump. online publication, 2000.
- [93] Iulian Neamtiu, Jeffrey S Foster, and Michael Hicks. Understanding source code evolution using abstract syntax tree matching. ACM SIG-SOFT Software Engineering Notes, 30(4):1–5, 2005.
- [94] Andrew Y Ng, Michael I Jordan, and Yair Weiss. On spectral clustering: Analysis and an algorithm. In Advances in neural information processing systems, pages 849–856, 2002.
- [95] Jungju Oh, Christopher J Hughes, Guru Venkataramani, and Milos Prvulovic. Lime: A framework for debugging load imbalance in multithreaded execution. In Proceedings of the 33rd International Conference on Software Engineering, pages 201–210. ACM, 2011.
- [96] Digit Oktavianto and Iqbal Muhardianto. Cuckoo malware analysis. Packt Publishing Ltd, 2013.
- [97] Bindu Madhavi Padmanabhuni and Hee Beng Kuan Tan. Buffer overflow vulnerability prediction from x86 executables using static analysis and machine learning. In 2015 IEEE 39th Annual Computer Software and Applications Conference, volume 2, pages 450–459. IEEE, 2015.
- [98] Hao Peng, Lili Mou, Ge Li, Yuxuan Liu, Lu Zhang, and Zhi Jin. Building program vector representations for deep learning. In International Conference on Knowledge Science, Engineering and Management, pages 547–553. Springer, 2015.
- [99] Natasa Pržulj, Derek G Corneil, and Igor Jurisica. Modeling interactome: scale-free or geometric? Bioinformatics, 20(18):3508–3515, 2004.



- [100] Pavel Pudil, FJ Ferri, Jana Novovicova, and Josef Kittler. Floating search methods for feature selection with nonmonotonic criterion functions. In Pattern Recognition, 1994. Vol. 2-Conference B: Computer Vision & Image Processing., Proceedings of the 12th IAPR International. Conference on, volume 2, pages 279–283. IEEE, 1994.
- [101] J Ross Quinlan. C4. 5: programs for machine learning. Elsevier, 2014.
- [102] Data Rescue. Ida pro disassembler, 2006.
- [103] Konrad Rieck, Philipp Trinius, Carsten Willems, and Thorsten Holz. Automatic analysis of malware behavior using machine learning. Journal of Computer Security, 19(4):639–668, 2011.
- [104] Frank Rosenblatt. The perceptron: a probabilistic model for information storage and organization in the brain. Psychological review, 65(6):386, 1958.
- [105] Nathan Rosenblum, Barton P Miller, and Xiaojin Zhu. Recovering the toolchain provenance of binary code. In Proceedings of the 2011 International Symposium on Software Testing and Analysis, pages 100– 110. ACM, 2011.
- [106] Nathan Rosenblum, Xiaojin Zhu, Barton Miller, and Karen Hunt. Machine learning-assisted binary code analysis. In NIPS Workshop on Machine Learning in Adversarial Environments for Computer Security, Whistler, British Columbia, Canada, December, 2007.
- [107] Nathan Rosenblum, Xiaojin Zhu, and Barton P Miller. Who wrote this code? identifying the authors of program binaries. In European Symposium on Research in Computer Security, pages 172–189. Springer, 2011.
- [108] Nathan E Rosenblum, Barton P Miller, and Xiaojin Zhu. Extracting compiler provenance from program binaries. In Proceedings of the 9th ACM SIGPLAN-SIGSOFT workshop on Program analysis for software tools and engineering, pages 21–28. ACM, 2010.
- [109] Nathan E Rosenblum, Xiaojin Zhu, Barton P Miller, and Karen Hunt. Learning to analyze binary computer code. In AAAI, pages 798–804, 2008
- [110] Andreas Sæbjørnsen, Jeremiah Willcock, Thomas Panas, Daniel Quinlan, and Zhendong Su. Detecting code clones in binary executables. In Proceedings of the eighteenth international symposium on Software testing and analysis, pages 117–128. ACM, 2009.
- [111] Gerard Salton, Anita Wong, and Chung-Shu Yang. A vector space model for automatic indexing. Communications of the ACM, 18(11):613–620, 1975
- [112] Joshua Saxe and Konstantin Berlin. Deep neural network based malware detection using two dimensional binary program features. In Malicious and Unwanted Software (MALWARE), 2015 10th International Conference on, pages 11–20. IEEE, 2015.
- [113] Bernhard Scholkopf, Kah-Kay Sung, Christopher JC Burges, Federico Girosi, Partha Niyogi, Tomaso Poggio, and Vladimir Vapnik. Comparing support vector machines with gaussian kernels to radial basis function classifiers. IEEE transactions on Signal Processing, 45(11):2758–2765, 1997.
- [114] Sebastian Schrittwieser and Stefan Katzenbeisser. Code obfuscation against static and dynamic reverse engineering. In International Workshop on Information Hiding, pages 270–284. Springer, 2011.
- [115] Sebastian Schrittwieser, Stefan Katzenbeisser, Johannes Kinder, Georg Merzdovnik, and Edgar Weippl. Protecting software through obfuscation: Can it keep pace with progress in code analysis? ACM Computing Surveys (CSUR), 49(1):4, 2016.
- [116] Matthew G Schultz, Eleazar Eskin, F Zadok, and Salvatore J Stolfo. Data mining methods for detection of new malicious executables. In Security and Privacy, 2001. S&P 2001. Proceedings. 2001 IEEE Symposium on, pages 38–49. IEEE, 2001.
- [117] Fabrizio Sebastiani. Machine learning in automated text categorization. ACM computing surveys (CSUR), 34(1):1–47, 2002.
- [118] Monirul Sharif, Andrea Lanzi, Jonathon Giffin, and Wenke Lee. Automatic reverse engineering of malware emulators. In Security and Privacy, 2009 30th IEEE Symposium on, pages 94–109. IEEE, 2009.
- [119] Jianli Shen, Guru Venkataramani, and Milos Prvulovic. Tradeoffs in finegrained heap memory protection. In Proceedings of the 1st workshop on Architectural and system support for improving software dependability, pages 52–57. ACM, 2006.
- [120] PV Shijo and A Salim. Integrated static and dynamic analysis for malware detection. Procedia Computer Science, 46:804–811, 2015.
- [121] Eui Chul Richard Shin, Dawn Song, and Reza Moazzezi. Recognizing functions in binaries with neural networks. In USENIX Security Symposium, pages 611–626, 2015.

- [122] Guosong Sun and Quan Qian. Deep learning and visualization for identifying malware families. IEEE Transactions on Dependable and Secure Computing, 2018.
- [123] Gerald J Tesauro, Jeffrey O Kephart, and Gregory B Sorkin. Neural networks for computer virus recognition. IEEE expert, 11(4):5–6, 1996.
- [124] Henrik Theiling. Extracting safe and precise control flow from binaries. In Real-Time Computing Systems and Applications, 2000. Proceedings. Seventh International Conference on, pages 23–30. IEEE, 2000.
- [125] Philipp Trinius, Carsten Willems, Thorsten Holz, and Konrad Rieck. A malware instruction set for behavior-based analysis. 2009.
- [126] Guru Venkataramani, Ioannis Doudalis, Yan Solihin, and Milos Prvulovic. Flexitaint: A programmable accelerator for dynamic taint propagation. In 2008 IEEE 14th International Symposium on High Performance Computer Architecture, pages 173–184. IEEE, 2008.
- [127] Guru Venkataramani, Ioannis Doudalis, Yan Solihin, and Milos Prvulovic. Memtracker: An accelerator for memory debugging and monitoring. ACM Transactions on Architecture and Code Optimization (TACO), 6(2):5, 2009.
- [128] Guru Venkataramani, Christopher J Hughes, Sanjeev Kumar, and Milos Prvulovic. Deft: Design space exploration for on-the-fly detection of coherence misses. ACM Transactions on Architecture and Code Optimization (TACO), 8(2):8, 2011.
- [129] Markus Wagner, Fabian Fischer, Robert Luh, Andrea Haberson, Alexander Rind, Daniel A Keim, Wolfgang Aigner, Rita Borgo, Fabio Ganovelli, and Ivan Viola. A survey of visualization systems for malware analysis. In EG Conference on Visualization (EuroVis)-STARs, pages 105–125, 2015.
- [130] Shuai Wang, Pei Wang, and Dinghao Wu. Semantics-aware machine learning for function recognition in binary code. In Software Maintenance and Evolution (ICSME), 2017 IEEE International Conference on, pages 388–398. IEEE, 2017.
- [131] Yunchao Wang, Zehui Wu, Qiang Wei, and Qingxian Wang. Neufuzz: Efficient fuzzing with deep neural network. IEEE Access, 7:36340– 36352, 2019
- [132] Kilian Q Weinberger and Lawrence K Saul. Distance metric learning for large margin nearest neighbor classification. Journal of Machine Learning Research, 10(Feb):207–244, 2009.
- [133] Martin White, Michele Tufano, Christopher Vendome, and Denys Poshyvanyk. Deep learning code fragments for code clone detection. In Proceedings of the 31st IEEE/ACM International Conference on Automated Software Engineering, pages 87–98. ACM, 2016.
- [134] Carsten Willems, Thorsten Holz, and Felix Freiling. Cwsandbox: Towards automated dynamic binary analysis. IEEE Security and Privacy, 5(2):32–39, 2007.
- [135] Zhenyu Wu, Steven Gianvecchio, Mengjun Xie, and Haining Wang. Mimimorphism: A new approach to binary code obfuscation. In Proceedings of the 17th ACM conference on Computer and communications security, pages 536–546. ACM, 2010.
- [136] Xiaojun Xu, Chang Liu, Qian Feng, Heng Yin, Le Song, and Dawn Song. Neural network-based graph embedding for cross-platform binary code similarity detection. In Proceedings of the 2017 ACM SIGSAC Conference on Computer and Communications Security, pages 363–376. ACM, 2017.
- [137] Hongfa Xue, Yurong Chen, Guru Venkataramani, Tian Lan, Guang Jin, and Jason Li. Morph: Enhancing system security through interactive customization of application and communication protocol features. In Proceedings of the 2018 ACM SIGSAC Conference on Computer and Communications Security, pages 2315–2317. ACM, 2018.
- [138] Hongfa Xue, Yurong Chen, Fan Yao, Yongbo Li, Tian Lan, and Guru Venkataramani. Simber: Eliminating redundant memory bound checks via statistical inference. In IFIP International Conference on ICT Systems Security and Privacy Protection, pages 413–426. Springer, 2017.
- [139] Hongfa Xue, Guru Venkataramani, and Tian Lan. Clone-hunter: accelerated bound checks elimination via binary code clone detection. In Proceedings of the 2nd ACM SIGPLAN International Workshop on Machine Learning and Programming Languages, pages 11–19. ACM, 2018.
- [140] Hongfa Xue, Guru Venkataramani, and Tian Lan. Clone-slicer: Detecting domain specific binary code clones through program slicing. 2018.
- [141] Babak Yadegari, Brian Johannesmeyer, Ben Whitely, and Saumya Debray. A generic approach to automatic deobfuscation of executable code. In 2015 IEEE Symposium on Security and Privacy (SP), pages 674–691. IEEE, 2015.



- [142] Fabian Yamaguchi, Markus Lottmann, and Konrad Rieck. Generalized vulnerability extrapolation using abstract syntax trees. In Proceedings of the 28th Annual Computer Security Applications Conference, pages 359–368. ACM, 2012.
- [143] Fabian Yamaguchi, Alwin Maier, Hugo Gascon, and Konrad Rieck. Automatic inference of search patterns for taint-style vulnerabilities. In 2015 IEEE Symposium on Security and Privacy, pages 797–812. IEEE, 2015.
- [144] Fabian Yamaguchi, Christian Wressnegger, Hugo Gascon, and Konrad Rieck. Chucky: Exposing missing checks in source code for vulnerability discovery. In Proceedings of the 2013 ACM SIGSAC conference on Computer & communications security, pages 499–510. ACM, 2013.
- [145] Fan Yao, Milos Doroslovacki, and Guru Venkataramani. Are coherence protocol states vulnerable to information leakage? In 2018 IEEE International Symposium on High Performance Computer Architecture (HPCA), pages 168–179. IEEE, 2018.
- [146] Fan Yao, Yongbo Li, Yurong Chen, Hongfa Xue, Tian Lan, and Guru Venkataramani. Statsym: vulnerable path discovery through statistics-guided symbolic execution. In 2017 47th Annual IEEE/IFIP International Conference on Dependable Systems and Networks (DSN), pages 109–120. IEEE, 2017.
- [147] Fan Yao, Guru Venkataramani, and Miloš Doroslovački. Covert timing channels exploiting non-uniform memory access based architectures. In Proceedings of the on Great Lakes Symposium on VLSI 2017, pages 155–160. ACM, 2017.
- [148] Oleh Yuschuk. Ollydbg. http://www. ollydbg. de/, 2007.
- [149] Richard Zak, Edward Raff, and Charles Nicholas. What can n-grams learn for malware detection? In 2017 12th International Conference on Malicious and Unwanted Software (MALWARE), pages 109–118. IEEE, 2017
- [150] Junyuan Zeng, Yangchun Fu, Kenneth A Miller, Zhiqiang Lin, Xiangyu Zhang, and Dongyan Xu. Obfuscation resilient binary code reuse through trace-oriented programming. In Proceedings of the 2013 ACM SIGSAC conference on Computer & communications security, pages 487–498. ACM, 2013.
- [151] Zhihua zhou. Machine Learning. Qing hua da xue chu ban she, 2016.
- [152] Fei Zuo, Xiaopeng Li, Zhexin Zhang, Patrick Young, Lannan Luo, and Qiang Zeng. Neural machine translation inspired binary code similarity comparison beyond function pairs. arXiv preprint arXiv:1808.04706, 2018.



HONGFA XUE received the B.S. degree in the Beijing University of Posts & Telecommunications, Beijing, China. He is currently pursuing the Ph.D. degree with the Department of Electrical and Computer Engineering, The George Washington University. His research interests are System/Software security and Machine Learning optimization



in 2012.

GURU VENKATARAMANI (SM '15) received the Ph.D. degree from the Georgia Institute of Technology, Atlanta, in 2009. He has been an Associate Professor of Electrical and Computer Engineering with The George Washington University since 2009. His research area is computer architecture, and his current interests are hardware support for energy/power optimization, debugging, and security. He was a general chair for HPCA'19 and a recipient of the NSF Faculty Early Career Award



FOCOM 2012.

TIAN LAN received the Ph.D. degree from the Department of Electrical Engineering, Princeton University, in 2010. He joined the Department of Electrical and Computer Engineering, The George Washington University, in 2010, where he is currently an Associate Professor. His interests include mobile energy accounting, cloud computing, and cyber security. He received the best paper award from the IEEE Signal Processing Society 2008, the IEEE GLOBECOM 2009, and the IEEE IN-

. .



SHAOWEN SUN received the B.E. degree in the North China University of Technology, Beijing, China, in 2017. He is currently pursuing M.S. degree with the Department of Electrical and Computer Engineering, the George Washington University. His research interests include networking and system security.